Pequenas plantas, grandes estratégias:

adaptações e sobrevivência no Cerrado

Aelton Biasi Giroldo

Brasília 2016



Universidade de Brasília Instituto de Ciências Biológicas Departamento de Ecologia Programa de Pós-Graduação em Ecologia

Pequenas plantas, grandes estratégias: adaptações e sobrevivência no Cerrado

Aelton Biasi Giroldo Orientador Dr. Aldicir Scariot

> Tese apresentada ao Departamento de Pós-Graduação em Ecologia, da Universidade de Brasília, como pré-requisito para obtenção do Grau de Doutor em Ecologia.

Brasília, DF 2016

Ficha Catalográfica

BAE248 p	Giroldo, Aelton Biasi Pequenas plantas, grandes estratégias: adaptações e sobrevivência no Cerrado / Aelton Biasi Giroldo; orientador Aldicir Scariot. – Brasília, 2016. xi+51 p.
	Tese (Doutorado – Doutorado em Ecologia) – Departamento de Pós-Graduação em Ecologia – Universidade de Brasília, 2016.
	 Ecofisiologia. 2. Adaptações a ambientes pirofíticos. 3. Evolução savana. 4. Relações competititvas. 5. Reprodução pós-fogo. I. Scariot, Aldicir, orient. II. Título.

Aelton Biasi Giroldo

Pequenas plantas, grandes estratégias: adaptações e sobrevivência no Cerrado

Banca Examinadora:

Dr. <u>Aldicir O. Scariot</u> Presidente / Orientador Embrapa – Cenargen

Dr. Marcelo F. Simon

Membro Titular Embrapa - Cenargen Dra. <u>Alessandra T. Fidelis</u> Membro Titular UNESP – Rio Claro

Dr. <u>Fabian Borghetti</u> Membro Titular UnB Dra. <u>Heloísa S. Miranda</u> Membro Titular UnB

Dr. <u>Eduardo R. M. Barbosa</u> Membro Suplente UnB

> Brasília, DF Agosto de 2016

Agradecimentos

Este trabalho foi desenvolvido com apoio de muitas instituições e pessoas, que contribuíram com material, intelecto e recursos.

Inicio agradecendo àqueles que financiaram este projeto: à CAPES, que forneceu minha bolsa de estudo no início do presente doutorado e também a bolsa de doutorado sanduíche (Processo número 99999.009939/2014-08); ao CNPq, que forneceu bolsa na parte final do curso, juntamente com uma taxa de bancada que me permitiu a aquisição de enzimas e material de laboratório utilizado neste projeto; ao Funbio/TFCA, que forneceu parte dos recursos utilizados em laboratório; à Embrapa Recursos Genéticos e Biotecnologia, que forneceu veículos, casa da vegetação, e laboratório para a execução deste trabalho.

Agradeço ao meu orientador Dr. Aldicir Scariot, por aceitar essa empreitada, que embora se distancie do seu foco de pesquisa, não me desincentivou no desenvolvimento do presente trabalho. Agradeço-o em especial ao apoio e ensinamentos.

Agradeço ao Dr. William Hoffmann (Bill) pela conversa inicial, pré-projeto, que me deu uma luz no que poderia ser feito de diferente. E principalmente pelo apoio, conversas e ensinamentos no período que passei na North Carolina State University.

Agradeço à banca examinadora por terem feito considerações valiosas, as quais engrandeceram em muito este trabalho, principalmente no que se refere ao acréscimo valioso às futuras publicações.

Agradeço ao amigo Dr. Bruno M. T. Walter que me ajudou desde a seleção de espécies para o desenvolvimento da tese, até a parte escrita e intelectual, principalmente no que diz ao capítulo 2. Agradeço pelas conversas à toa e filosóficas, pelos ensinamentos daquele que é um excelente professor, mas que não dá o braço a torcer.

Agradeço ao amigo Dr. Marcelo F. Simon que me guiou não só com boas conversas, mas com seus trabalhos que são base deste estudo. Agradeço-o não só pelos ensinamentos, mas também pelas sementes e identificação de espécies de Mimosoideae.

À amiga Juliana Benez que me ajudou em parte das coletas de dados de campo (capítulo 1 e 3), pelas conversas e risadas, meu muito obrigado!

Obrigado à amiga Ms. Pamela Moser pela ajuda na coleta de dados (capítulo 3), incentivo, discussões, conservas e risadas.

Agradeço também à amiga Dra. Klécia Massi que me ajudou na coleta dos dados do capítulo 2, pelas leituras indicadas, referências compartilhadas e boas conversas.

Agradeço à amiga Dra. Isabela Lustz, por ter sido uma irmã, ter me ajudado no plantio, coleta de sementes, ter me incentivado, ter revisado os meus textos que muitas vezes estavam péssimos, pelas boas e gratificantes conversas.

Ao amigo Dr. João Bringel que muitas vezes conversou, contou piadas, coletou, identificou e me ensinou um pouquinho do campo das Asteraceae, muito obrigado.

Agradeço ao amigo Valdeci F. Gomes (Dudu), Juarez P. do Amaral, Aécio Amaral Santos e Nilton Ferreira Barbosa pela ajuda em campo, conversas, ensinamentos e piadas.

Agradeço ao João Benedito Pereira (Cheba) pela ajuda na identificação das espécies, ensinamento de identificação, paciência e ajuda em campo.

Agradeço ao Dr. Luciano Bianchetti pelas boas conversas, por ter ajudado com literatura referente à Orchidaceae.

Agradeço à Nadine Ralha pela ajuda na coleta de sementes utilizadas no capítulo 1.

Agradeço ao Henrique J. C. Moreira por indicar locais onde poderia encontrar espécies específicas que foram utilizadas nesta tese, e pelas fotos utilizadas no capítulo 2.

Agradeço à Joseane Padilha por me orientar nas dúvidas estatísticas.

Agradeço ao Dr. Augusto C. Franco e à Dra. Cristiane da Silva Ferreira pelos ensinamentos em ecofisiologia, por liberarem o laboratório de ecofisiologia vegetal onde realizei as análises, pelas conversas e dicas preciosas.

Agradeço ao Dr. Thomas C. R. Williams por ter parado muitas vezes o que estava fazendo para me ajudar com dúvidas no laboratório.

Agradeço à Dra. Antonieta Salomão e Dra. Dulce Alves pelas dicas em conservação de sementes e quebra de dormência.

Agradeço ao Thiago Batista Moreira pela valiosa ajuda nos procedimentos de laboratório.

Agradeço ao William Silva do Carmo pelas inúmeras vezes que me ajudou no laboratório, dicas valiosas de como realizar alguma análise.

Agradeço à Estela Reis Andrade pelas dicas de como executar algumas análises no laboratório.

Agradeço à técnica Juliana, departamento de genética – UnB, pela ajuda nas análises de laboratório, principalmente no que se refere ao preparo de tampões.

Agradeço à Dra. Talita S. Reis pelas inúmeras conversas, ajuda no trabalho e ensinamentos.

Agradeço ao pessoal do herbário IBGE, em especial a Luciano de Lima Guimarães por ter fornecido uma planilha com os dados do herbário, que foram utilizados no capítulo 2.

Agradeço à Leila M. D. Camacho e a Dra. Marília Gaspar pelas dicas referentes a reservas em espécies de Cerrado.

Agradeço ao Dr. Francisco J. L. Aragão e à Mirella Pupo Santos pelo empréstimo do LCpro-SD (BioScientific Ltd.).

Agradeço à Dra. Juliana G. Rando pela identificação das espécies de *Chamaecrista* utilizadas no capítulo 1.

Ao amigo Daniel Chaves pelas dicas no plantio de espécies, boas conversas e ensinamentos.

Agradeço ao Dr. Jair E. Q. de Faria Júnior e à Dra. Carolyn E. B. Proença pela identificação das espécies de *Eugenia* utilizadas no capítulo 1.

Agradeço à Dra. Vânia C. R. Azevedo, Zilneide P. de Souza Amaral e Marco Antonio Ferreira por ceder o nitrogênio líquido e o liofilizador necessário para realização das análises.

Agradeço à amiga Laura S. Orioli e ao amigo Ebenézer B. Rodrigues pelas boas conversas e ajuda na coleta de dados na casa de vegetação.

Agradeço ao amigo Dr. Daniel Vieira pelas críticas e sugestões.

Agradeço ao amigo Dr. Djalma B. Silva pelo incentivo, pelas boas conversas e ensinamentos.

Agradeço ao amigo Glocimar Pereira Silva pela ajuda na identificação, conversas e ensinamentos.

Agradeço ao corpo técnico da Embrapa – Cenargen que deu manutenção na casa de vegetação, auxiliou no enchimento dos sacos para plantio de mudas, em especial a Alexandre Peron, José Erculano de Carvalho, Domingos Alves, Manoel C. G. de Oliveira, Geraldo B. Guedes e José Gilson Souza.

Agradeço ao pessoal do Assentamento Americana, Grão Mogol, MG, em especial à Maria Elei, Cido, Cristovino, João Altino, Mariana e Elias pela ajuda na coleta das sementes de *A. humile* utilizadas neste trabalho.

Agradeço ao Sr. José Maria de Mendonça pela ajuda na coleta de semente de *C. oblongifolia* utilizada neste trabalho.

Agradeço à amiga Gabriela S. Ribeiro pelas inúmeras conversas, ajuda em consultas de plantas no Herbário Elcen, ensinamentos de entrada de dados no sistema do herbário, e pelos inúmeros conselhos.

Agradeço à amiga Dr. Andrielle C. Amaral Lopes pela ajuda na consulta no herbário Elcen.

Agradeço ao amigo Dr. Marcelo B. Medeiros pelas inúmeras conversas e conselhos.

Agradeço ao amigo Sergio E. Noronha pelas conversas, e por todos os ensinamentos em geoprocessamento.

Agradeço ao Dr. Michael Just pelas conversas no laboratório na NCSU, pela ajuda em scripts no R, pelas discussões acadêmicas, pela revisão de parte do texto da tese.

Agradeço ao Wyatt Sanders pelas conversas, ensinamentos na savana americana, ajuda em parte do texto desta tese.

Agradeço ao Dr. Juli Pausas pela conversa e incentivo.

Agradeço aos amigos Leonardo Borges, Gustavo Mariano, Maxmiller Cardoso, Arthur P. Souza, Marco Túlio R. Furtado, Monique Alves e Gabriel Penido pelas boas conversas.

Agradeço aos amigos Rodrigo R. Cruvinel, Pedro B. Vanconcelos, Daniela Panza, Gustavo Paiva, Helena Lara, e Paulo pelas boas conversas, ajuda e incentivo.

Agradeço a minha família aos meus pais Antonio Giroldo e Maria Aparecida Biasi Giroldo, aos meus irmãos Catiele B. Giroldo e Márllen B. Giroldo pela paciência, apoio e incentivo.

Agradeço à minha mulher e amada Natália A. Perigolo pela paciência, ajuda na coleta de dados, compreensão, incentivo e apoio, sem você está tese seria bem mais sem graça.

A todos que me ajudaram de alguma forma com esse trabalho, meu sincero muito obrigado.

Apresentação

A abundância e a diversidade do estrato herbáceo em formações savânicas chamam a atenção de qualquer observador mais atento. Estas formas de vida chegam a representar mais de 60% da diversidade do bioma Cerrado. A questão levantada neste trabalho é o porquê desta dominância. Estudos realizados com pares congenéricos verificaram as características ecofisiológicas que favoreceriam as espécies de savana em detrimento às espécies de floresta em ambientes com fogo, entretanto no que se refere à comparação entre formas de vida no ambiente savânico, pouco foi investigado. Utilizando a abordagem de pares congenéricos, no capítulo 1 deste trabalho, foram selecionados pares de subarbustos e árvores, que ocorrem nas formações savânicas do bioma Cerrado. Foram examinadas as diferenças na biomassa de sementes, germinação, sobrevivência, capacidade de rebrota, investimento em biomassa e na capacidade fotossintética entre os pares congenéricos, e se essas características eram filogeneticamente conservadas.

No capítulo 2, por meio de uma extensa revisão da literatura e checagem de dados de todos os herbários disponíveis no speciesLink, juntamente com os dados do herbário do IBGE, foi criada uma lista de todas as espécies capazes de se reproduzir após a passagem do fogo, tanto em formações savânicas quanto florestais. O interessante desta lista é que ela começa como um teste no speciesLink, e acaba por se tornar um grande trabalho. Utilizando a ajuda de especialistas, juntamente com o esforço de parceiros, todas as espécies foram catalogadas e seus nomes foram checados no site Flora do Brasil. Além disso, as espécies foram classificadas quanto ao habitat - de formações florestais ou savânicas, família botânica, síndromes de polinização, dispersão e forma de vida. Para testar as hipóteses de que as subarbustivas possuem maior capacidade reprodutiva após a passagem do fogo, se comparadas às árvores, foi necessário utilizar dados relativos à todas as espécies do bioma.

No capítulo 3, foi testado o efeito competitivo de gramíneas sobre pares congenéricos de subarbustos e árvores, e dos pares congenéricos entre si. Os resultados deste capítulo trazem à tona a importância da biodiversidade em atenuar as relações competitivas e ao mesmo tempo indica a importância do "root-gap" para o estabelecimento de árvores no bioma Cerrado.

Por fim, os principais resultados dos três capítulos foram consolidados em um resultado geral, no qual tentou-se explicar a dominância dos subarbustos nas savanas; a relação fogobiodiversidade-evolução, e a importância das políticas de manejo de fogo para a conservação da biodiversidade do bioma Cerrado.

O autor

Pequenas plantas, grandes estratégias:

adaptações e sobrevivência no Cerrado

Sumário

Resu	umo Geral	1
Introd	dução Geral	3
Refe	rências:	4
	II plants, great strategies: adaptations and survival of trees and subshrubs in a fire-pr	
A	bstract:	6
In	ntroduction:	7
М	laterials and Methods:	8
-	Species selection and growth form classification	8
-	Seed collection and sowing	8
-	Germination, survival, resprouting, biomass and reserves analysis	10
-	Photosynthesis, respiration and specific leaf area	10
-	Statistical analysis	10
R	esults:	11
-	Seed and Plant Biomass	11
-	Germination and Survival	12
-	Carbohydrate reserves	12
-	Photosynthesis, Respiration and Specific Leaf Area (SLA)	12
-	Phylogenetic conservatism	12
D	viscussion:	13
C	onclusions:	16
R	eferences:	18
Plant	t reproduction in a fire-prone ecosystem: traits selected	22
Al	bstract:	22
In	ntroduction:	22
A	ble to reproduce after fire, stimulated by fire or fire-dependent flowering species:	25
D	ata acquisition and classification:	25
D	ata Analysis:	26
Bi	razilian Savanna biome or Savanna physiognomies:	26
H	low many species can reproduce after a fire event?	27
ls	reproduction between growth forms differentially influenced by fire?	28
	ollination syndromes related with fire	
D	ispersal syndromes related with fire:	33
C	conservation efforts in fire-prone ecosystems and general conclusions:	35

References:	5
Small plants, great strategies: a complex history about congeneric pairs and grass competition in a Neotropical savanna4	0
Abstract:4	0
Introduction:4	0
Methods:4	2
- Species selection and experimental design4	2
- Data collection and statistical analysis:4	3
Results:4	4
- Survival rate:4	4
- Plant Biomass:4	4
Discussion:4	6
References:4	7
Conclusão Geral5	0

1 Pequenas plantas, grandes estratégias: adaptações e sobrevivência no

2

Cerrado

3 Resumo Geral

4 A diversificação da flora da savana brasileira ocorreu há 10 Ma, e envolveu a seleção de 5 características como casca espessa, desenvolvimento de órgãos subterrâneos, além de 6 adaptações ecofisiológicas (ex. acúmulo de reservas, capacidade de rebrota) e redução das 7 formas de vida. As formas de vida menores, como os subarbustos, representariam o extremo de 8 adaptação a ambientes pirofíticos. Embora a biomassa aérea das formas de vida menores seja 9 mais consumida durante a passagem de fogo do que das formas de vida maiores, como as 10 árvores, elas hipoteticamente possuiriam mais reservas, maior capacidade fotossintética, além 11 de se reproduzirem mais cedo e manterem a capacidade de rebrota por toda a vida. Embora 12 esses argumentos tenham sido levantados como centrais para o sucesso das espécies 13 subarbustivas em relação às arbóreas, nenhum estudo verificou a presenca destas diferencas, 14 com exceção das relações de fotossíntese. Em experimentos em casa de vegetação com pares 15 congenéricos de subarbustos e árvores da savana brasileira, foram investigadas as diferenças 16 no peso de sementes, germinação, sobrevivência, alocação de carbono estrutural e de reservas, 17 capacidade de rebrota, capacidade competitiva e capacidade fotossintética. Por meio de revisão 18 de literatura e checagem de dados em herbários foram verificadas as espécies capazes de se 19 reproduzir após a passagem de fogo, verificando se alguma forma de vida é reprodutivamente 20 favorecida após a passagem de fogo, além de verificar se alguma síndrome de dispersão e 21 polinização se destaca em espécies que se reproduzem após o fogo.

22 Contrariando a hipótese levantada de que subarbustos representam o extremo evolutivo de 23 adaptação ao bioma savânico, muitas das características verificadas se mostraram semelhantes 24 entre árvores e subarbustos. Entretanto, as pequenas diferenças observadas poderiam se 25 acumular ao longo da vida, culminando em histórias de vida bastante distintas quando no estágio 26 adulto. Os subarbustos, de fato, investem menos em desenvolvimento aéreo e mais em 27 armazenamento de energia na forma de reservas, além de possuírem um peso de sementes 28 menor que as espécies arbóreas. Um total de 2058 espécies são capazes de se reproduzir após 29 a passagem de fogo e, refutando a hipótese de supremacia reprodutiva dos subarbustos, foi 30 encontrada que a razão de chance de uma árvore florescer após a passagem do fogo é maior 31 que a de um subarbusto. Isso não significa que após o fogo um observador verá mais árvores 32 florescendo, o que só aconteceria se a abundância das formas de vida fosse semelhante. O fogo 33 não favorece nenhuma síndrome de polinização específica, mas favorece a dispersão zoocória 34 em detrimento da autocórica. Quanto à capacidade competitiva, tanto subarbustos quanto 35 árvores são prejudicados pela presença de gramíneas. Entretanto, a presença de árvores atenua 36 as relações competitivas das gramíneas para os subarbustos, favorecendo-os. O oposto, 37 entretanto, não é verdadeiro, e as árvores são, de forma sinérgica, negativamente afetadas pela 38 presença de subarbustos e gramíneas. Em relação à competição par-a-par, as árvores exercem efeito negativo no crescimento e sobrevivências das plantas subarbustivas, mas o contrário não
é verdadeiro, e subarbustos não afetam o crescimento e sobrevivências das árvores.

41 A longa história evolutiva das plantas do Cerrado na presença do fogo selecionou diferentes 42 formas de vida, igualmente aptas a sobreviverem e reproduzirem neste ambiente. O grande 43 número de espécies capazes de se reproduzir após o fogo, distribuídas em diferentes famílias, 44 corrobora a ideia de que a aquisição de caracteres adaptativos para o fogo envolve simples 45 rearranjo de material genético e raramente mutações, o que norteia parte da hipótese de que o 46 fogo pode moldar as características funcionais de um ecossistema. A dominância dos 47 subarbustos (abundância e diversidade) pode ser explicada principalmente pela grande 48 quantidade de energia armazenada, o que favoreceria a sua sobrevivência em períodos 49 desfavoráveis e em locais em que o fogo é um evento frequente. Além disso, como possuem 50 estatura menor, atingiriam a fase adulta mais rapidamente (Mimosa foliolosa floriu 1 ano e meio 51 após o plantio em casa de vegetação) e produziriam sementes menores, que são facilmente 52 enterradas, reduzindo a predação e exposição à altas temperaturas causadas pelo fogo, o que 53 asseguraria o sucesso no ambiente savânico. As árvores, por outro lado, possuem como maior 54 limitante ao recrutamento para o estágio adulto, a necessidade de escapar do fire-trap, evitando 55 a mortalidade da parte aérea e alcançando o estágio reprodutivo. Desta forma, a redução da 56 frequência de fogo nas savanas aumenta o recrutamento de árvores para o estágio adulto, 57 favorecendo a formação de fisionomias florestais. As formações florestais reduzem a camada de 58 gramíneas, e juntamente com ela a de subarbustos, que são competidores inferiores se 59 comparadas às formas arbóreas. Portanto, para assegurar a manutenção da biodiversidade nos 60 ecossistemas savânicos é necessário que políticas de manejo controlado de fogo sejam 61 empregadas em todo o bioma, principalmente em unidades de conservação.

62

63 Introdução Geral

64 A savana tropical brasileira, Cerrado, é caracterizada por um estrato rasteiro dominante, com presença de gramíneas, subarbustos e ervas, e um estrato arbóreo descontínuo, relativamente 65 66 baixo (Gottsberger & Silberbauer-Gottsberger 2006; Ratnam *et al.* 2011). O bioma Cerrado é a 67 savana mais biodiversa do mundo, com mais de 12.000 espécies de angiospermas, 4.252 delas 68 endêmicas (BFG 2015), e, diferentemente das outras savanas, não possui uma família 69 dominante, sendo que poucas espécies (38 espécies) estão distribuídas em toda a extensão do 70 bioma (Ratter et al. 2003). O bioma possui síndromes globais de regime de fogo (piromas), 71 caracterizadas por eventos frequentes (1 - 4 anos de intervalo de retorno de fogo), com o fogo 72 podendo ter intensidade e altura de chama variável (ver Archibald et al. 2013). O regime de fogo 73 pode ser definido como as características de intensidade¹, frequência², severidade³, 74 sazonalidade, tamanho e extensão do fogo (Bond & Keeley 2005), e englobar os processos mais 75 antigos como as mudanças no clima e integrar também as influências humanas (Whitlock et al. 76 2010).

77 Os eventos de fogo provavelmente se tornaram mais freguentes no final do Mioceno, 78 coincidindo com a expansão global das gramíneas C4 (Pennington et al. 2006) e com a 79 diversificação da flora do Cerrado (Simon et al. 2009). Desta forma, a flora do bioma evoluiu em 80 um ambiente muito inflamável, levando à seleção de caracteres adaptativos ao regime de fogo. 81 A maioria das espécies selecionadas a este ambiente possui casca espessa, órgãos de reserva 82 e capacidade de rebrota (Hoffmann 2002; Gottsberger & Silberbauer-Gottsberger 2006; Miranda 83 et al. 2009). De forma geral, a dinâmica da vegetação do Cerrado é governada pelo regime de 84 fogo, e não pela mortalidade (Hoffmann et al. 2009; Hoffmann et al. 2012a), sendo influenciada pelo clima regional e pelas características alométricas específicas das espécies lenhosas, de 85 86 forma que a recuperação após a passagem de fogo depende das características de crescimento 87 das mesmas (Lehmann et al. 2014).

88 Intervalos curtos entre queimadas (alta frequência) e alta intensidade de fogo geram 89 vegetações mais abertas, com mais herbáceas, e um ambiente mais inflamável; e, inversamente, 90 ambientes com baixa frequência de fogo permitem que os indivíduos da comunidade adquiram 91 tamanho suficiente para resistir às chamas, de forma que o ambiente se torna mais fechado e 92 com menos biomassa combustível (Hoffmann et al. 2012a; Just et al. 2015). A menor quantidade 93 de biomassa combustível, referente à baixa abundância de herbáceas, juntamente com a alta 94 umidade e menor incidência de ventos garantem que as fisionomias florestais sejam menos 95 susceptíveis às queimadas (Hoffmann et al. 2012b).

96 Nas matas de galeria, por exemplo, a maioria das espécies não teve uma história
97 evolutiva influenciada pelo regime de fogo e, portanto, não desenvolveram caracteres de

¹ A intensidade de fogo se refere a energia liberada pelo fogo na sua passagem, e na prática, pode ser definida como a altura das chamas e a taxa de propagação. ² A frequência de fogo é a ocorrência de fogo em um determinado período de tempo em uma área. ³ A severidade do fogo seria uma medida de impacto no ecossistema, como por exemplo a mortalidade de árvores em florestas ou o consumo de biomassa (Bond & Keeley 2005; Keeley 2009).

resistência e tolerância ao mesmo. Desta forma, é bem elucidado na literatura que,
comparativamente às espécies de cerrado, as espécies de mata possuem uma menor razão
raiz:parte aérea (82% menor), maior investimento em copa e menor investimento em casca e em
reservas de raízes, o que se reverte em uma menor capacidade de rebrota e sobrevivência a
eventos de fogo (Hoffmann 2000; Hoffmann *et al.* 2003; Hoffmann & Solbrig 2003; Hoffmann *et al.* 2004; Hoffmann *et al.* 2005).

104 Dentro do próprio cerrado, as espécies podem responder de forma distinta ao regime de 105 fogo. A literatura sugere que as formas de vida menores (subarbustos e ervas) seriam 106 favorecidas em detrimento das formas de vida maiores (árvores) em áreas com alta frequência 107 e intensidade de fogo (Gottsberger & Silberbauer-Gottsberger 2006; Simon & Pennington 2012). 108 Isso ocorreria em decorrência de sincronismo de floração em relação ao fogo e uma melhor 109 exploração dos nutrientes deixados pelo consumo da biomassa nas camadas superficiais do solo 110 (cinzas), gerando transferência indireta de energia das espécies arbóreas e arbustivas para os 111 subarbustos e gramíneas. Ademais, as formas de vida menores teriam maior capacidade de 112 rebrota e menor perda de produtividade (flor e frutos) (Coutinho 1982; Gottsberger & Silberbauer-113 Gottsberger 2006; Miranda et al. 2009). Além disso, para atingirem o estágio reprodutivo, as 114 espécies arbóreas precisam de maiores intervalos sem fogo do que as subarbustivas e 115 herbáceas (Hoffmann & Solbrig 2003) e analogamente, as formas menores precisam de menos 116 nutrientes para alcançarem o estágio adulto (Bond 2010).

117 Embora o debate sobre favorecimento de uma forma de vida em detrimento doutra em 118 eventos de fogo exista, trabalhos com enfogue nas diferencas de caracteres adaptativos ao fogo 119 são escasssos. Entender quais características da história de vida de uma espécie garantem 120 sucesso em um ambiente é importante para inferir como os ecossistemas naturais serão afetados 121 frente às perturbações antrópicas e mudanças climáticas. Desta forma, este trabalho tem como 122 objetivo principal verificar as diferenças e semelhanças de caracteres adaptativos ao fogo em 123 espécies arbóreas e subarbustivas do Cerrado. Para tanto, o trabalho será organizado em três 124 capítulos: O primeiro com enfoque nas características fotossintéticas, alocação e uso de 125 reservas, sobrevivência e capacidade de rebrota; o segundo com foco na capacidade reprodutiva 126 entre as formas de vida, seleção de síndromes de polinização e dispersão; e o terceiro nas 127 relações de competição interespecífica entre árvores e subarbustos e destes com a gramínea 128 nativa do Cerrado Paspalum atratum.

129

130 **Referências**:

- Archibald S., Lehmann C.E.R., Gómez-Dans J.L., Bradstock R.A. (2013). Defining pyromes and
 global syndromes of fire regimes. *Proceedings of the National Academy of Sciences*, 110,
 6442–6447.
- BFG (2015). Growing knowledge: an overview of seed plant diversity in Brazil. *Rodriguésia*, 66,
 2-29.
- 136 Bond W.J. (2010). Do nutrient-poor soils inhibit development of forests? A nutrient stock
- 137 analysis. Plant and Soil, 334, 47-60.

- Bond W.J., Keeley J.E. (2005). Fire as a global 'herbivore': the ecology and evolution of flammable ecosystems. *Trends in Ecology & Evolution*, 20, 387-394.
- Coutinho L.M. (1982). Ecological effects of fire in Brazilian Cerrado. In: *Ecology of Tropical* Savannas (eds. Huntley BJ, Walker BH). Springer Berlin, pp. 273-291.
- Gottsberger G., Silberbauer-Gottsberger I. (2006). Life in the Cerrado, a South American
 Tropical Seasonal Ecosystem: origin, structure, dynamics and plant use. Reta Verlag,
 England.
- Hoffmann W.A. (2000). Post-establishment seedling success in the Brazilian Cerrado: a
 comparison of savanna and forest species. *Biotropica*, 32, 62-69.
- Hoffmann W.A. (2002). Direct and indirect effects of fire on radial growth of cerrado savanna
 trees. *Journal of Tropical Ecology*, 18, 137-142.
- Hoffmann W.A., Adasme R., Haridasan M., Carvalho M.T., Geiger E.L., Pereira M.A.B., Gotsch
 S.G., Franco A.C. (2009). Tree topkill, not mortality, governs the dynamics of savanna-forest
 boundaries under frequent fire in Central Brazil. *Ecology*, 90, 1326-1337.
- Hoffmann W.A., Geiger E.L., Gotsch S.G., Rossatto D.R., Silva L.C.R., Lau O.L., Haridasan M.,
 Franco A.C. (2012a). Ecological thresholds at the savanna-forest boundary: how plant traits,
 resources and fire govern the distribution of tropical biomes. *Ecology Letters*, 15, 759-768.
- Hoffmann W.A., Jaconis S.Y., McKinley K.L., Geiger E.L., Gotsch S.G., Franco A.C. (2012b).
 Fuels or microclimate? Understanding the drivers of fire feedbacks at savanna–forest
 boundaries. *Austral Ecology*, 37, 634-643.
- Hoffmann W.A., Orthen B., Franco A.C. (2004). Constraints to seedling success of savanna and
 forest trees across the savanna-forest boundary. *Oecologia*, 140, 252-260.
- Hoffmann W.A., Orthen B., Nascimento P.K.V. (2003). Comparative fire ecology of tropical
 savanna and forest trees. *Functional Ecology*, 17, 720-726.
- Hoffmann W.A., Silva-Junior E.R., Machado G.C., Bucci S.J., Scholz F.G., Goldstein G.,
 Meinzer F.C. (2005). Seasonal leaf dynamics across a tree density gradient in a Brazilian
 savanna. *Oecologia*, 145, 306-315.
- Hoffmann W.A., Solbrig O.T. (2003). The role of topkill in the differential response of savanna
 woody species to fire. *Forest Ecology and Management*, 180, 273-286.
- Just M.G., Hohmann M.G., Hoffmann W.A. (2015). Where fire stops: vegetation structure and
 microclimate influence fire spread along an ecotonal gradient. *Plant Ecology*, 1-14.
- Keeley J.E. (2009). Fire intensity, fire severity and burn severity: a brief review and suggested
 usage. *International Journal of Wildland Fire*, 18, 116-126.
- Lehmann C.E.R., Anderson T.M., Sankaran M., Higgins S.I., Archibald S., Hoffmann W.A.,
 Hanan N.P., Williams R.J., Fensham R.J., Felfili J., Hutley L.B., Ratnam J., San Jose J.,
 Montes R., Franklin D., Russell-Smith J., Ryan C.M., Durigan G., Hiernaux P., Haidar R.,
 Bowman D.M.J.S., Bond W.J. (2014). Savanna vegetation-fire-climate relationships differ
 among continents. *Science*, 343, 548-552.
- Miranda H.S., Sato M.N., Neto W.N., Aires F.S. (2009). Fires in the Cerrado, the Brazilian
 savanna. In: *Tropical Fire Ecology* (ed. Cochrane MA). Springer Berlin, pp. 427-450.
- Pennington R.T., Richardson J.E., Lavin M. (2006). Insights into the historical construction of
 species-rich biomes from dated plant phylogenies, neutral ecological theory and
 phylogenetic community structure. *New Phytologist*, 172, 605-616.
- Ratnam J., Bond W.J., Fensham R.J., Hoffmann W.A., Archibald S., Lehmann C.E.R.,
 Anderson M.T., Higgins S.I., Sankaran M. (2011). When is a 'forest' a savanna, and why
 does it matter? *Global Ecology and Biogeography*, 20, 653-660.
- Ratter J.A., Bridgewater S., Ribeiro J.F. (2003). Analysis of the floristic composition of the
 Brazilian Cerrado vegetation III: comparison of the woody vegetation of 376 areas.
 Edinburgh Journal of Botany, 60, 57-109.
- Simon M.F., Grether R., Queiroz L.P., Skema C., Pennington R.T., Hughes C.E. (2009). Recent
 assembly of the Cerrado, a neotropical plant diversity hotspot, by in situ evolution of
- adaptations to fire. *Proceedings of the National Academy of Sciences*, 106, 20359-20364.
- Simon M.F., Pennington T.R. (2012). Evidence for adaptation to fire regimes in the Tropical
 Savannas of the Brazilian Cerrado. *International Journal of Plant Sciences*, 173, 711-723.
- 192 Whitlock C., Higuera P.E., McWethy D.B., Briles C.E. (2010). Paleoecological perspectives on
- 193 fire ecology: revisiting the fire-regime concept. *The Open Ecology Journal*, 3, 6-23.

Small plants, great strategies: adaptations and survival of trees and subshrubs in a fire-prone ecosystem
Giroldo, A.B.^{1,2}, Scariot, A.², Hoffmann, W. A.³
1. Departamento de Ecologia, Universidade de Brasília, Caixa Postal 04457, 70919-970 Brasília, DF, Brazil; Corresponding author: aeltonbg@gmail.com; 2. Embrapa Recursos Genéticos e Biotecnologia, Laboratório

de Ecologia e Conservação, Caixa Postal 02372, 70770-900 Brasília, DF, Brazil; 3. Department of Plant and

201 Microbial Biology, North Carolina State University, 2115 Gardner Hall, Box 7612, Raleigh, NC 27695, USA

202

203 Abstract:

204 Over the past 10 million years, tropical savanna environments have selected for small growth forms within 205 woody plant lineages. The result has been the evolution of subshrubs (geoxyles) within many lineages of 206 predominantly tree species, presumably as an adaptation to frequent fire. The main objective of this study 207 was to evaluate the traits that favor subshrubs over trees in fire-prone ecosystems. We compared seed 208 biomass, germination, survival, resprout capacity, biomass allocation, and photosynthesis between 209 congeneric trees and subshrubs, and quantified the strength of phylogenetic conservatism. Despite the 210 large differences in adult morphology between trees and subshrub species, as seedlings the differences 211 are modest, and most of the variation in seedling traits was explained by phylogeny. Regardless, seedlings 212 of tree species invested more heavily in aboveground growth, compared to subshrubs, which is consistent 213 with the adult strategy of trees which depends on a large resistant-fire stem. Subshrub seedlings also invest 214 in greater non-structural carbohydrate reserves, likely as an adaptation to the high fire frequencies typical 215 of Neotropical savannas. These modest differences as seedlings suggest that selective pressures during 216 early development may not have contributed substantially to the evolution of the subshrub growth form. 217 Instead the distinct allocation and life history appear to arise later, and as adults, subshrubs differ from 218 trees by reaching maturity at a small stem size, allowing them to reproduce despite repeated fire-induced 219 topkill, but they produce smaller seeds than trees. The convergent evolution of subshrubs within multiple 220 tree lineages reaffirms the importance of fire in the origin and diversification of the flora of mesic savannas. 221 Furthermore, this assembled guild of subshrubs retains a strong phylogenetic signal of these diverse 222 lineages, resulting in a Cerrado subshrub flora that is functionally quite diverse.

Key words: subshrub vs tree; Brazilian Savanna; savanna evolution; fire adaptations; traits phylogenetically
 conserved

225

226 Introduction:

227 Evidence suggests that diversification of the tropical savanna woody flora began in the late Miocene, 228 following the expansion of C4 grasses and accompanying an increase in fire frequency (Simon et al. 2009, 229 Maurin et al. 2014). This flora was assembled from multiple lineages, many of which originated as trees 230 from evergreen or deciduous forests. Many of these lineages retained a tree growth form, but underwent 231 natural selection for multiple traits, including thick bark, increased investment in belowground biomass and 232 reserves, thick leaves, and reduced adult height. A more extreme example of this reduction in adult height 233 is observed in subshrubs (geoxyles), which have diminutive aerial stems and large investment in 234 belowground organs (see Gottsberger and Silberbauer-Gottsberger 2006, Simon and Pennington 2012). 235 As adults, the belowground allocation of subshrubs is often so great these subshrubs are called underground trees (Warming 1908, White 1976, Simon and Pennington 2012, Bond 2016). 236

237 Trees and subshrubs represent starkly different outcomes of natural selection within the savanna 238 environment. Although morphological differences between these growth forms are substantial as adults, it 239 is not clear how these differences extend to physiological traits and seedling ecology, and consequently we 240 lack a complete picture of the shift in life-history strategies that has accompanied the evolution of the 241 subshrub habit. One possibility is that subshrubs represent an extreme endpoint in a continuum of woody 242 plant adaptation to the savanna environment, with savanna trees being intermediate between forest trees 243 and savanna subshrubs. Under this hypothesis, savanna subshrubs should exhibit more extreme values of 244 a suite of traits shown to be typical of savanna trees, with seedlings exhibiting, for example, substantially 245 lower values of specific leaf area (SLA), higher root-shoot ratio, and higher allocation to carbohydrate 246 reserves, compared to trees of the same environment.

247 An alternative scenario is that savanna trees and subshrubs represent distinct life-history strategies 248 that differ primarily during later development, as distinct strategies for ensuring reproduction under frequent 249 burning. That is, adult savanna trees are able to maintain reproductive size in spite of fire because their 250 large, fire-resistant stems are largely immune to fire (Hoffmann et al. 2009, Dantas and Pausas 2013). In 251 contrast, the aerial biomass of subshrubs is totally consumed by fire, but they can resprout vigorously and 252 reach reproductive size quickly after fire (Zizka et al. 2014). These differing strategies could be manifested 253 largely as differences in size at maturity and investment in aboveground biomass of established plants, and 254 might not involve differences in seedling traits or in leaf physiology. In fact, seedlings of trees and subshrubs 255 are exposed to similar stresses and disturbances, and their stems should be equally vulnerable to fire, 256 imposing similar needs for resprout capacity.

To better understand the suite of plant adaptations associated with the subshrub growth form, we compared congeneric trees and subshrubs of the Brazilian Cerrado to test for convergence in seedling and leaf traits in subshrubs across multiple lineages. Furthermore, we examined the strength of phylogenetic conservatism across lineages because of its potential to shape the functional diversity of subshrub communities. That is, if phylogeny has a strong influence on species traits, as is commonly documented (Verdú and Pausas 2007, Pausas and Verdú 2008, Souza-Neto et al. 2016), then the functional diversity of subshrubs should closely mirror the underlying diversity present in their ancestral tree species. Considering that subshrubs arose independently from multiple and diverse lineages of tropical trees, trait conservatism should ensure high functional diversity across subshrubs species. Furthermore, this large diversity may obscure differences between trees and subshrubs, making it important to account for phylogenetic effects (see Hoffmann and Franco 2008).

268

269 Materials and Methods:

270 - Species selection and growth form classification

271 We selected 16 pairs of species, each containing one subshrub and one tree species from the same genus 272 and present in Brazilian Savanna. The use of these congeneric pairs allows us to confirm that similarities 273 found within the growth forms can be interpreted as convergent evolution, which is strong evidence of 274 natural selection, and not because of shared ancestral traits (Hoffmann and Franco 2008, de Bello et al. 275 2015). These genera represent 12 different families, which are well distributed across the angiosperm 276 phylogeny (Figure 1). We classified species as trees if they commonly possess a single, well-developed 277 and persistent stem of over 2 m tall. Subshrubs had an herbaceous-like morphology, with poorly developed 278 stems, commonly without apical dominance and usually smaller than 1 m.

279

280 - Seed collection and sowing

281 We were able to collect seeds of 11 of the species pairs. Most were collected in the vicinity of Brasília, DF, 282 Brazil, but seeds of Copaifera oblongifolia were collected in Chapada Gaúcha, MG, Anacardium humile 283 was collected in Grão Mogol, MG and Mimosa foliolosa was collected in Serra da Canastra, São Roque de 284 Minas, MG. We collected seeds between November, 2013 and July, 2014. We weighed 50 fresh seeds of 285 each species using a precision scale (0.0001 g) to obtain mean seed mass. We sowed the species in 286 polyethylene sacks containing approximately 12.5 l of soil (20 cm diameter x 40 cm deep), with three seeds 287 per sack, and 60 sacks per species. Most were sown in February 2014, but Mimosa heringeri and M. 288 speciosissima were sown in April, 2014 and the Stryphnodendron spp. were sown in July, 2014. Mimosa 289 and Stryphnodendron seeds were immersed in sulfuric acid for 5 minutes to break physical dormancy. We 290 used a substrate 70% oxisol subsoil (40 cm deep or more) mixed with 30% of washed sand, without added 291 nutrients. The experiment was conducted in a greenhouse, with an automatic irrigation system supplying ~ 292 7 mm/day.

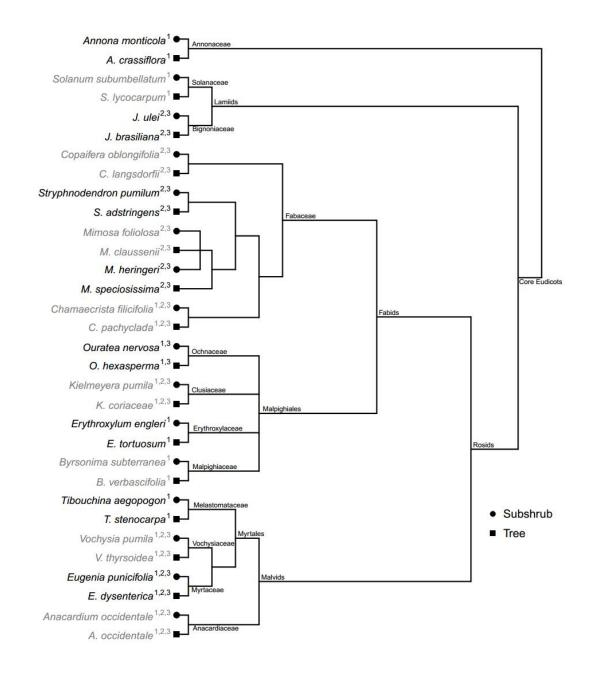


Figure 1. Phylogenetic tree for congeneric pairs of subshrubs and trees that occur in Brazilian Savanna. Phylogenetic relation was based on the current Phylomatic tree (tree R20120829 – Stevens (2001 onwards)). We improved the *Mimosa* clade using a more recent phylogeny (Simon et al. 2011). Alternating colors indicate congeneric pairs. Superscripts indicate data the data that were collected: ¹ photosynthesis, respiration, and SLA of adult plants were measured; ² germination and seedling traits were measured; ³ seed mass was measured.

299 - Germination, survival, resprouting, biomass and reserves analysis

300 We monitored germination and survival at monthly intervals. At 10 months after sowing, we randomly placed 301 the plants into three groups. One group was kept as control, the second group was clipped at soil level to 302 assess resprout capacity, and the third group was harvested to quantify biomass and reserves. For clipped 303 plants, the number of individuals that resprouted in each sack was assessed monthly and resprout height 304 was measured after six months. Harvested plants were washed in a sieve (2 mm) to remove all soil and 305 were then divided into shoot and roots. Roots were submerged in liquid nitrogen to stop metabolic activity 306 and were then lyophilized and stored with silica gel until analyzed for root carbohydrate reserves. Shoots 307 were dried in a forced air chamber at 70°C for 72 h, separated into leaves and stems (including petiole for 308 species with compound leaves), and weighed on a precision scale (0.0001 g).

To analyze the root reserves we randomly selected six of the harvested individuals of each species, except *Kielmeyera pumilum*, for which only five individuals were selected. When there was more than one surviving individual per sack, we analyzed the largest. Samples were ground, and soluble sugar and starch were extracted and measured using the protocol of Amaral et al. (2007).

313

314 - Photosynthesis, respiration and specific leaf area

315 We located six adult individuals of each species in natural areas of Brasília, and using a portable 316 photosynthesis system LCpro-SD (BioScientific Ltd.) we measured maximum photosynthesis rate and 317 respiration on a leaf area basis. Measurements were performed on a fully expanded, healthy leaf, which 318 was exposed to direct sunlight during part of the day. We performed measurements on one leaf per 319 individual and recorded five measurements of photosynthesis per leaf at 1 min intervals after the exchange 320 rate stabilized. Measurements were taken between 8:30 am and 12:30 pm with a photosynthetic photon 321 flux density (PPFD) of 1.600 µmol m⁻²s⁻¹, chamber temperature at 30°C and open-flow mode (CO₂ 322 concentration mean \pm sd was 373 \pm 5 µmol mol⁻¹). We then measured the dark respiration of the same leaf 323 by turning off the LED (PPFD = 0) and covering the leaf chamber with aluminium foil. Specific leaf area (SLA) was measured in six individuals per species. 324

325

326 - Statistical analysis

We used mixed-effect models with interactions to verify differences between growth forms on ecophysiological traits: seed biomass, plant germination, survival, root reserves, photosynthesis rate, respiration rate, SLA, and resprout capacity. The models were built using growth form as a fixed factor, and genus as a random factor. The Gaussian distribution was used in most of the variables, exception was the resprout capacity that we used a Binomial distribution. When necessary, the response variable was log transformed to ensure the normality of residuals. To verify if traits were phylogenetically conserved we calculated the fraction of the total variance that was explained by growth form (fixed effect) and by genus (random effect) using the conditional R_{GLMM}^2 , which describes the variance explained by fixed and random factors as a proportion of the sum of all the variance components (see Nakagawa and Schielzeth 2013, Johnson 2014).

337 While the previous analysis provides a test of phylogenetic signal across genera, we also tested 338 for trait conservatism over the entire phylogeny using the Blomberg's K and Pagel's λ (Pagel 1999, 339 Freckleton et al. 2002, Blomberg et al. 2003). Blomberg's K is defined as the ratio between mean squared 340 error (MSE) of the tip data divided by the MSE of data calculated using the variance-covariance matrix 341 derived from the phylogenetic tree (see Blomberg et al. 2003 for details) and quantifies the degree of 342 variation in a trait that can be explained by the phylogeny. If Blomberg's K < 1, this indicates overdispersion, 343 and traits have less phylogenetic signal than expected from Brownian motion (BM) model. If K > 1, there is 344 more phylogenetic signal than expected from BM model (Crisp and Cook 2012). The Pagel's λ compares 345 the distribution of a trait to that expected by BM. Low λ values indicates little phylogenetic signal in a trait 346 given, and high λ values indicates a strong phylogenetic signal (Münkemüller et al. 2012, Swenson 2014).

To realize the Blomberg's K and Pagel's λ tests, we first constructed a phylogenetic tree with all 32 species. The current Phylomatic tree (R20120829) was used to estimate phylogenetic distances among taxa. The tree resolution was improved using data from Hedges and Kumar (2009). We dated the nodes using the "branch length adjustment" algorithm in Phylocom (Webb et al. 2008), and we obtained the age for major nodes in the tree from Hedges and Kumar (2009).

352 To verify the relationship between seed biomass and plant reserves or plant biomass in different 353 growth forms we used Analysis of Covariance (ANCOVA), in this case the seed biomass was used as 354 covariate, growth form as variable independent and plant reserves or plant biomass as dependent variable. 355 The same approach was used to verify the relationship between SLA and photosynthesis or respiration 356 rate, and in this case, SLA was included as a covariate. All analyses were conducted in R program (R 357 Development Core Team 2015), with the packages Ime4 (Bates et al. 2015), car (Fox and Weisberg 2011), 358 brranching (Chamberlain 2016), phytools (Revell 2012), rncl (Michonneau et al. 2015), and ape (Paradis et al. 2004). 359

360

361 Results:

362 - Seed and Plant Biomass

On average, seeds of trees were 36% heavier than seeds of subshrubs ($F_{1,10} = 6.015$, p = 0.034, Figure 2A). At an age of 10 months, total seedling biomass was 72% higher in trees than in subshrubs ($F_{1,9} =$ 5.242, p = 0.048, Figure 2D). Similarly, trees had greater biomass of stems ($F_{1,9} = 8.968$, p = 0.015), leaves ($F_{1,9} = 8.921$, p = 0.038), and shoots ($F_{1,9} = 7.031$, p = 0.026), but not of roots ($F_{1,9} = 4.071$, p = 367 0.074). When compared in context of biomass allocation, the only significant difference between tree and 368 subshrub was stem mass ratio ($F_{1,9} = 32.788$, P < 0.001, Figure 2G), which was 31% higher in trees than 369 in subshrubs. Root mass ratio ($F_{1,9} = 0.426$, p = 0.531), leaf mass ratio ($F_{1,9} = 0.093$, p = 0.767) and 370 root:shoot ratio ($F_{1,9} = 0.476$, p = 0.508) were not significantly different between growth forms. Seed 371 biomass did not affect total plant biomass ($F_{1,16} = 2.001$, p = 0.176), and marginally affected the root 372 biomass ($F_{1,16} = 4.040$, p = 0.062).

373

374 - Germination and Survival

Germination success did not differ significantly between subshrubs and trees ($F_{1,9} = 3.171$, p = 0.109); with means of 73 ± 17 % (mean ± sd) and 62 ± 27%, respectively (Figure 2B). Survival after 10 months was similar between forms ($F_{1,9} = 0.656$, p = 0.439), with survival of 81 ± 18% for trees and 76 ± 22% for subshrubs (Figure 2C). Resprout capacity did not consistently differ between life forms ($X^2 = 0.023$, p = 0.878, Figure 2J), with mean resprouting of 57.5% for subshrubs and 53.0% for trees.

380

381 - Carbohydrate reserves

Root carbohydrate mass did not differ between the growth forms ($F_{1,9} = 1.944$, p = 0.197, Figure 2E), but nonstructural carbohydrate:structural biomass ratio of roots was 37% higher in subshrubs than trees ($F_{1,9}$ = 5.830, p = 0.039, Figure 2I). Root carbohydrate mass:total plant mass ratio was marginally significantly ($F_{1,9} = 3.479$, p = 0.095, Figure 2H). There was a relationship between root carbohydrate mass and seed biomass ($F_{1,16} = 13.457$, p = 0.002), and root carbohydrate concentration was marginally correlated with seed biomass ($F_{1,16} = 3.209$, p = 0.092).

388

389

- Photosynthesis, Respiration and Specific Leaf Area (SLA)

There was no difference between growth forms in light-saturated photosynthesis ($F_{1,10} = 0.053$, p = 0.823) dark respiration rate ($F_{1,10} = 0.001$, p = 0.968) or SLA ($F_{1,10} = 0.077$, p = 0.787), and no correlation was detected between rates of photosynthesis ($F_{1,18} = 0.519$, p = 0.481) or respiration ($F_{1,18} = 0.040$, p = 0.843) with SLA.

394

395 - Phylogenetic conservatism

396 Overall, phylogeny explained much more of trait variation than did growth form. That is, genus explained 397 more than 67% of the total variance in most traits. In contrast, the maximum variance explained by growth 398 form was 6% for the traits total biomass and germination rate (Table 1). Even so, not all traits had a significant phylogenetic signal when the full phylogeny was considered. While seed mass, stem mass ratio,
 root:shoot ratio and root carbohydrate biomass were phylogenetically conserved, the others 12 analyzed
 traits were not (Table 1).

Table 1. Analyses of phylogenetic conservationism for ecophysiological traits in two differents growth forms of Brazilian Savanna. The R_{GLMM}^2 was calculated using the Johnson (2014) and Nakagawa and Schielzeth (2013) approach and represent total variance explained by genus and growth form in linear mixed models. Variables with asterisks were log transformed. The *K* represent the values in Blomberg's *K*, λ the value of Pagel's λ test, P_1 and P_2 the p value in Blomberg's *K* test and Pagel's λ , respectively.

Trait	$R^2_{GLMM \ Genus}$	$R^2_{GLMM\ Growth\ form}$	К	p 1	λ	p ₂
Seed mass*	0.94	0.02	0.97	0.004	1.01	<0.001
Germination rate	0.76	0.06	0.25	0.338	<0.01	>0.999
Survival rate	0.76	0.01	0.51	0.047	<0.01	>0.999
Total plant mass*	0.64	0.06	0.59	0.036	0.91	0.089
Root mass ratio	0.69	<0.01	0.64	0.012	0.84	0.101
Stem mass ratio	0.68	0.05	0.79	0.003	0.97	0.012
Leaf mass ratio	0.78	<0.01	0.80	0.005	0.85	0.070
Root : Shoot ratio*	0.70	<0.01	0.74	0.010	0.96	0.020
Resprout rate*	0.57	<0.01	0.61	0.009	0.820	0.167
Photosynthesis rate	0.42	0.02	0.16	0.543	<0.01	>0.999
Dark respiration rate	0.42	<0.01	0.34	0.263	0.37	0.370
Specific leaf area	0.68	<0.01	0.12	0.856	<0.01	>0.999
Nonstructural carbohydrate : structural biomass*	0.68	0.04	0.68	0.080	0.72	0.202
Root carbohydrate mass*	0.66	0.03	0.67	0.136	0.83	0.022
Root carbohydrate concentration*	0.68	0.04	0.42	0.146	0.71	0.269
Root carbohydrate mass : Total plant mass*	0.75	0.02	0.34	0.246	0.79	0.251

407

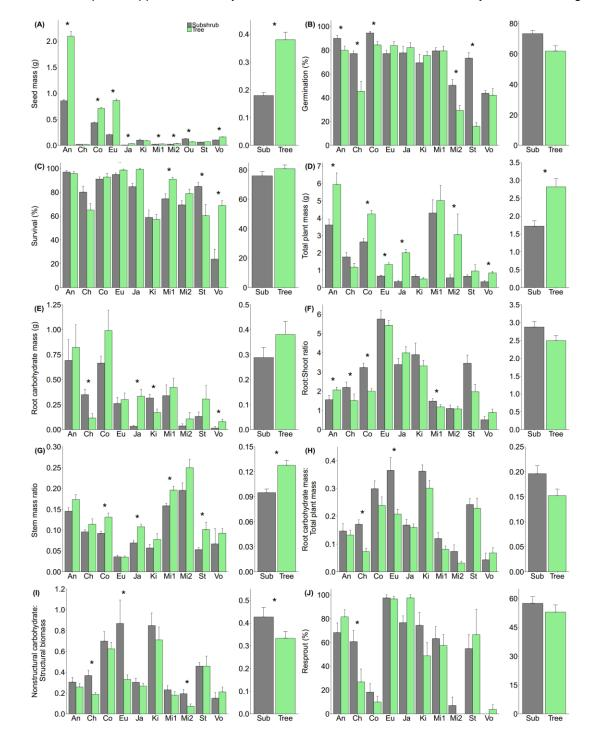
408 **Discussion**:

Although the differences between trees and subshrubs are large and evident as adults (Poorter et al. 2012,
 Díaz et al. 2016), we found surprisingly few consistent differences in seedling characteristics (Figure 2).

411 Instead, interspecific variation in seedling traits was consistently found to be most strongly determined by

412 genus (Table 1) than by growth form. Similar patterns were observed for leaf traits of adult plants.

Of all the seedling traits studied, investment in above-ground biomass and carbohydrate reserves were the only ones to hint at the remarkable divergence between trees and subshrubs that develops later in life. As seedlings, trees consistently invested a modestly larger fraction of their biomass in stems (13% versus 9%, Figure 2G) while subshrubs have greater investment in carbohydrate reserves (39% versus



417 29% of root structural mass, Figure 2I). These differences, particularly in stem biomass, obviously must
418 accrue further as plants approach maturity, when subshrubs and trees exhibit starkly different strategies.

419

Figure 2. Seed and seedling traits (mean±SE) of congeneric pairs of subshrubs and trees in Brazilian Savanna. An asterisk indicates a significant difference (p < 0.05). The differences between congeneric pairs was calculated using t test. An = *Anacardium*, Ch = *Chamaecrista*, Co = *Copaifera*, Eu = *Eugenia*, Ja = *Jacaranda*, Ki = *Kielmeyera*, Ou = *Ouratea*, Mi1 and Mi2 = *Mimosa*, St = *Stryphnodendron*, Vo = *Vochysia*, Sub = Subshrub.

Savanna trees exhibit an escape strategy (Zizka et al. 2014) that consist of early investment in height growth or early bark growth (Dantas and Pausas 2013), allowing them to become fire resistant. If stem growth is not sufficiently rapid, juvenile trees can be maintained indefinitely in a suppressed juvenile state due to repeated topkill by fire, thereby precluding sexual reproduction. Subshrubs, in contrast, are able to reproduce sexually despite repeated loss of aboveground biomass.

429 The modest differences in seedling allocation between savanna trees and subshrubs suggests that 430 natural selection during establishment and early development has not been the primary factor driving the 431 divergence of these growth forms. At this stage, seedlings of both growth forms are subject to an 432 environment characterized by long dry seasons, low nutrient availability, and high risk of fire. In particular, 433 fire is a particularly important factor in savannas, and may occur about once every 2-5 years (Gottsberger 434 and Silberbauer-Gottsberger 2006, Archibald et al. 2013). The herbaceous aboveground layer is reduced 435 by more than 90% after fire (Miranda et al. 2002), along with seedlings of trees and subshrubs, and must 436 regrow from soil level. We found seedlings of both subshrubs and trees to recover similarly well following 437 biomass loss, and exhibit similar functional traits. As plants develop, however, eventually a stem size is 438 reached at which subshrubs are reproductively mature, while trees are neither mature nor large enough to 439 resist fire (Figure 3). Is not clear whether both growth forms would maintain similar growth rates until this 440 time, nor if they would exhibit similar allocation patterns. More importantly, however, is that this point marks 441 the divergence between growth forms in their demographic responses to frequent fire. At this point, trees 442 are susceptible to being maintained in a fire-trap of repeated topkill and resprouting, and may be maintained 443 indefinitely in this suppressed state without an opportunity to reach reproductive maturity. Meanwhile 444 subshrubs are generally able to recover reproductive size quickly between fires, thereby being able to 445 produce seeds in the intervals between fire (Figure 3). So although allocation patterns may have diverged 446 substantially prior to reaching this size, perhaps the most essential difference between these growth forms 447 is the stem size at sexual maturity. However, this may have indirect effects on evolution of maximum size 448 because evidence suggests a tradeoff between maximum size and ability to reproduce at small size 449 (Aarssen 2015). Thus, the ability to reproduce while suppressed by frequent fires may preclude the ability 450 to become a large, fire-resistant tree.

451 The ability to reproduce sexually at a small stem size allows successful reproduction despite 452 frequent topkill, but imposes a cost upon the potential reproductive output. An adult tree may produce a 453 vast number of seeds, while an adult subshrub has a much smaller amount of resources to invest in reproduction. Available resources can be invested in many small offspring or few large offspring (Henery 454 455 and Westoby 2001, Muller-Landau et al. 2008, Díaz et al. 2016), and small growth forms tend to smaller 456 seeds (Díaz et al. 2016). Selective pressure towards smaller offspring was detected as significantly smaller 457 seeds and seedlings in subshrubs than in trees (Figure 2A). Yet, the number of offspring produced per unit 458 plant size, per unit time describe the evolutionary fitness of a plant, and the most parsimonious way for a

plant to make more seeds is to make smaller ones (Aarssen et al. 2006), and in ecosystems with limitedtime availability for plant growth, small reproductive plant size is favored (Aarssen 2015).

461 Other factors likely contributed to evolution of seed size in the Cerrado, but it is not clear whether 462 they would consistently contribute to smaller seeds of subshrubs. Their smaller reserves results in smaller 463 seedlings (Westoby et al. 2002) that would be more vulnerable to fire and drought, but such habitats with 464 low seedling survival may favor production of many small seeds with high dispersal to enhance arrival at 465 suitable sites (Smith and Fretwell 1974, Leishman et al. 2000, Moles and Westoby 2004). Furthermore, 466 small seeds have been associated with lower capacity to withstand heat shock, such as that produced by 467 fire (Ribeiro et al. 2015). However, tree recruitment in the Brazilian Savanna has been shown to be seed 468 limited (Salazar et al. 2012) so predation in this environment has a substantial effect on seedling abundance 469 by reducing the seed supply (Campbell and Clarke 2006, Salazar et al. 2012). Small seeds are easily 470 buried, reducing predation and exposure to high temperatures in fire events, which would favor small seeds.

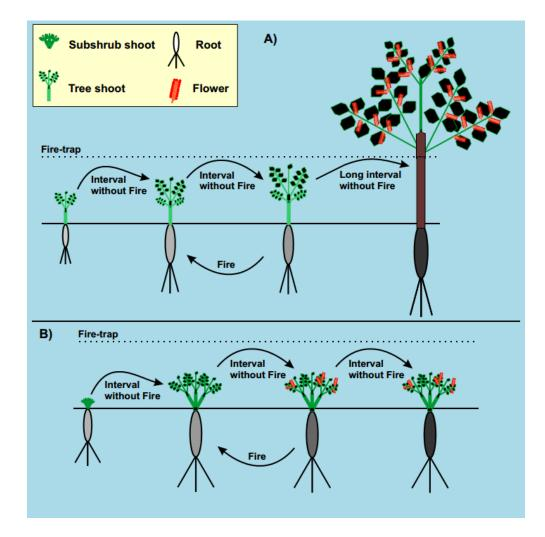
One remarkable feature of subshrub evolution is the fact that they arose independently within a large number of tropical tree lineages. These multiple origins suggest that the conquest of fire-prone ecosystems may require simple, easily acquired, genetic changes, perhaps involving gene regulation and rather than structural mutation (Simon and Pennington 2012). This could involve, for example, downregulation of gibberellin pathways, which is known to induce both dwarfism and flowering at smaller stem sizes (Davies 2010, Gupta and Chakrabarty 2013), two characteristics of subshrubs (Figure 3).

477 Regardless of the genetic mechanism, the evolutionary shift from tree to subshrub has relatively 478 little impact on many species traits. In fact, for most traits, genus explained >65% of the total interspecific 479 variation across the study species, revealing strong phylogenetic conservatism of these traits. Each of these 480 independent origins occurred within a lineage that possesses a unique suite of plant functional traits. This, 481 combined with substantial conservatism of these traits at the genus level, has given rise to a functionally 482 diverse community of subshrubs in the Cerrado, which largely mirrors the diversity of lineages from which 483 the subshrubs evolved.

484

485 **Conclusions**:

These findings have multiple implications for the ecology and evolution of the subshrub (geoxyle) growth form, which is a diverse component of mesic savannas of South America and Africa. As seedlings, functional traits among our study species were more strongly determined by phylogeny than by growth form, but presumably this pattern is inverted later in development as plants differentiate into the highly distinctive tree and subshrub growth forms. Even so, leaf traits of adult plants continued to show little difference between growth forms, emphasizing the importance of the allocation and reproductive traits that characterize these growth forms.



493

494 Figure 3. Schematic of the life histories of A) a tree and B) a subshrub, showing the differences in development and495 reproduction and response to the frequent fire.

496 Nevertheless, there were several significant differences in several traits between subshrubs and 497 trees across multiple independent lineages, revealing an influence of natural selection on these traits. 498 Overall subshrubs had significantly smaller seeds, greater investment in carbohydrate reserves and less 499 investment in aboveground growth during early development, all of which are consistent with a life history 500 strategy involving adults that invest little in permanent aboveground structures and reproduce quickly after 501 fire. On the other hand, trees are comparatively less adapted to habitats with high fire frequency. Although, 502 they can remain "gullivers", this life-history strategy depends on longer free-fire intervals or alternatively 503 many years of accumulating reserves for fueling sustained rapid growth to become fire resistant. These two 504 different life-history strategies reaffirm the importance of fire events in the origin of savanna biodiversity 505 during the recent evolution and diversification of Brazilian savanna flora. Subshrubs comprise an important 506 component of this flora, which by means of extreme reduction in growth form have converged on an 507 effective strategy for the savanna environment.

508 References:

- Aarssen, L. W. 2015. Body size and fitness in plants: Revisiting the selection consequences of
- 510 competition. Perspectives in Plant Ecology, Evolution and Systematics **17**:236-242.
- 511 Aarssen, L. W., B. S. Schamp, and J. Pither. 2006. Why are there so many small plants? Implications for 512 species coexistence. Journal of Ecology **94**:569-580.
- 513 Amaral, L. I. V., M. Gaspar, P. M. F. Costa, M. P. M. Aidar, and M. S. Buckeridge. 2007. Novo método
- 514 enzimático rápido e sensível de extração e dosagem de amido em materiais vegetais. Hoehnea
 515 34:425-431.
- Archibald, S., C. E. R. Lehmann, J. L. Gómez-Dans, and R. A. Bradstock. 2013. Defining pyromes and
 global syndromes of fire regimes. Proceedings of the National Academy of Sciences 110:6442–6447.
- Bates, D., M. Maechler, B. Bolker, and S. Walker. 2015. Fitting linear mixed-effects models using Ime4.
 Journal of Statistical Software:1-51.
- Blomberg, S. P., T. Garland, and A. R. Ives. 2003. Testing for phylogenetic signal in comparative data:
 behavioral traits are more labile. Evolution 57:717-745.
- 522 Bond, W. J. 2016. Ancient grasslands at risk. Science **351**:120-122.
- 523 Campbell, M. L., and P. J. Clarke. 2006. Seed dynamics of resprouting shrubs in grassy woodlands: Seed
 524 rain, predators and seed loss constrain recruitment potential. Austral Ecology **31**:1016-1026.
- 525 Chamberlain, S. 2016. brranching: Fetch 'Phylogenies' from Many Sources. R package version 0.2.0.
- 526 http://CRAN.R-project.org/package=brranching.
- 527 Crisp, M. D., and L. G. Cook. 2012. Phylogenetic niche conservatism: what are the underlying
 528 evolutionary and ecological causes? New Phytologist **196**:681-694.
- 529 Dantas, V. L., and J. G. Pausas. 2013. The lanky and the corky: fire-escape strategies in savanna woody 530 species. Journal of Ecology **101**:1265-1272.
- Davies, P. J. 2010. Plant Hormones: Biosynthesis, signal transduction, Action! 3 edition. Springer,
 Dordrecht.
- de Bello, F., M. P. Berg, A. T. C. Dias, J. A. F. Diniz-Filho, L. Götzenberger, J. Hortal, R. J. Ladle, and J.
 Lepš. 2015. On the need for phylogenetic 'corrections' in functional trait-based approaches. Folia
 Geobotanica 50:349-357.
- Díaz, S., J. Kattge, J. H. C. Cornelissen, I. J. Wright, S. Lavorel, S. Dray, B. Reu, M. Kleyer, C. Wirth, I.
 Colin Prentice, E. Garnier, G. Bönisch, M. Westoby, H. Poorter, P. B. Reich, A. T. Moles, J. Dickie, A.
- 538 N. Gillison, A. E. Zanne, J. Chave, S. Joseph Wright, S. N. Sheremet'ev, H. Jactel, C. Baraloto, B.
- 539 Cerabolini, S. Pierce, B. Shipley, D. Kirkup, F. Casanoves, J. S. Joswig, A. Günther, V. Falczuk, N.
- 540 Rüger, M. D. Mahecha, and L. D. Gorné. 2016. The global spectrum of plant form and function. Nature
 541 529:167-171.
- 542 Fox, J., and S. Weisberg. 2011. An {R} Companion to Applied Regression. Second Edition edition. Sage,
- 543 Thousand Oaks, CA.

- Freckleton, R., xa, P, P. Harvey, H, M. Pagel, and B. L. Associate Editor: Jonathan. 2002. Phylogenetic
 Analysis and Comparative Data: A Test and Review of Evidence. The American Naturalist 160:712726.
- 547 Gottsberger, G., and I. Silberbauer-Gottsberger. 2006. Life in the Cerrado, a South American Tropical 548 Seasonal Ecosystem: origin, structure, dynamics and plant use. Reta Verlag, England.
- 549 Gupta, R., and S. K. Chakrabarty. 2013. Gibberellic acid in plant. Plant Signaling & Behavior 8:e25504.
- 550 Hedges, S. B., and S. Kumar. 2009. The Timetree of Life. Oxford University Press, New York.
- Henery, M. L., and M. Westoby. 2001. Seed mass and seed nutrient content as predictors of seed output
 variation between species. Oikos 92:479-490.
- Hoffmann, W. A., R. Adasme, M. Haridasan, M. T. Carvalho, E. L. Geiger, M. A. B. Pereira, S. G. Gotsch,
 and A. C. Franco. 2009. Tree topkill, not mortality, governs the dynamics of savanna-forest boundaries
 under frequent fire in Central Brazil. Ecology **90**:1326-1337.
- Hoffmann, W. A., and A. C. Franco. 2008. The importance of evolutionary history in studies of plant
 physiological ecology: examples from cerrados and forests of central Brazil. Brazilian Journal of Plant
 Physiology 20:247-256.
- Johnson, P. C. D. 2014. Extension of Nakagawa & Schielzeth's R2GLMM to random slopes models.
 Methods in Ecology and Evolution 5:944-946.
- Leishman, M. R., I. J. Wright, A. T. Moles, and M. Westoby. 2000. The evolutionary ecology of seed size.
 Pages 31-57 *in* M. Fenner, editor. Seeds: the ecology of regeneration in plant communities. CABI
 Publishing, New York, NY.
- Maurin, O., T. J. Davies, J. E. Burrows, B. H. Daru, K. Yessoufou, A. M. Muasya, M. van der Bank, and
 W. J. Bond. 2014. Savanna fire and the origins of the 'underground forests' of Africa. New Phytologist
 204:201-214.
- Michonneau, F., B. Bolker, M. Holder, P. Lewis, and B. O'Meara. 2015. rncl: an interface to the nexus
 class library. R package version 0.6.0. http://CRAN.R-project.org/package=rncl.
- 569 Miranda, H. S., M. M. C. Bustamante, and A. C. Miranda. 2002. The fire factor. Pages 51-68 in P. S.
- 570 Oliveira and R. J. Marquis, editors. The Cerrados of Brazil: ecology and natural history of a neotropical 571 savanna. Columbia University Press, New York.
- 572 Moles, A. T., and M. Westoby. 2004. What do seedlings die from and what are the implications for 573 evolution of seed size? Oikos **106**:193-199.
- 574 Muller-Landau, H. C., S. J. Wright, O. Calderón, R. Condit, and S. P. Hubbell. 2008. Interspecific variation 575 in primary seed dispersal in a tropical forest. Journal of Ecology **96**:653-667.
- Münkemüller, T., S. Lavergne, B. Bzeznik, S. Dray, T. Jombart, K. Schiffers, and W. Thuiller. 2012. How
 to measure and test phylogenetic signal. Methods in Ecology and Evolution 3:743-756.
- 578 Nakagawa, S., and H. Schielzeth. 2013. A general and simple method for obtaining R2 from generalized
 579 linear mixed-effects models. Methods in Ecology and Evolution 4:133-142.
- 580 Pagel, M. 1999. Inferring the historical patterns of biological evolution. Nature **401**:877-884.

- Paradis, E., J. Claude, and K. Strimmer. 2004. APE: Analyses of Phylogenetics and Evolution in R
 language. Bioinformatics 20:289-290.
- Pausas, J. G., and M. Verdú. 2008. Fire reduces morphospace occupation in plant communities. Ecology
 89:2181-2186.
- 585 Poorter, H., K. J. Niklas, P. B. Reich, J. Oleksyn, P. Poot, and L. Mommer. 2012. Biomass allocation to
- leaves, stems and roots: meta-analyses of interspecific variation and environmental control. New
 Phytologist 193:30-50.
- R Development Core Team. 2015. R: a language and environment for statistical computing. R Foundation
 for Statistical Computing, Vienna.
- Revell, L. J. 2012. phytools: an R package for phylogenetic comparative biology (and other things).
 Methods in Ecology and Evolution 3:217-223.
- Ribeiro, L. C., E. R. M. Barbosa, F. van Langevelde, and F. Borghetti. 2015. The importance of seed
- 593 mass for the tolerance to heat shocks of savanna and forest tree species. Journal of Vegetation
 594 Science 26:1102-1111.
- Salazar, A., G. Goldstein, A. Franco, and F. Miralles-Wilhelm. 2012. Seed limitation of woody plants in
 Neotropical savannas. Plant Ecology 213:273-287.
- Simon, M. F., R. Grether, L. P. de Queiroz, T. E. Särkinen, V. F. Dutra, and C. E. Hughes. 2011. The
 evolutionary history of *Mimosa* (Leguminosae): toward a phylogeny of the sensitive plants. American
 Journal of Botany **98**:1201-1221.
- 600 Simon, M. F., R. Grether, L. P. Queiroz, C. Skema, R. T. Pennington, and C. E. Hughes. 2009. Recent
- assembly of the Cerrado, a neotropical plant diversity hotspot, by in situ evolution of adaptations to
 fire. Proceedings of the National Academy of Sciences **106**:20359-20364.
- Simon, M. F., and T. R. Pennington. 2012. Evidence for adaptation to fire regimes in the Tropical
 Savannas of the Brazilian Cerrado. International Journal of Plant Sciences **173**:711-723.
- Smith, C. C., and S. D. Fretwell. 1974. The optimal balance between size and number of offspring. The
 American Naturalist 108:499-506.
- Souza-Neto, A. C., M. V. Cianciaruso, and R. G. Collevatti. 2016. Habitat shifts shaping the diversity of a
 biodiversity hotspot through time: insights from the phylogenetic structure of Caesalpinioideae in the
 Brazilian Cerrado. Journal of Biogeography 43:340-350.
- 610 Stevens, P. F. 2001 onwards. Angiosperm Phylogeny Website. Version 12, July 2012 [and more or less 611 continuously updated since].
- Swenson, N. G. 2014. Comparative Methods and Phylogenetic Signal. Pages 147-171 *in* N. G. Swenson,
 editor. Functional and Phylogenetic Ecology in R. Springer New York, New York, NY.
- Verdú, M., and J. G. Pausas. 2007. Fire drives phylogenetic clustering in Mediterranean Basin woody
 plant communities. Journal of Ecology **95**:1316-1323.
- 616 Warming, E. 1908. Lagoa Santa: contribuição para a geographia phytobiologica. Imprensa Official do
- 617 Estado de Minas Geraes, Belo Horizonte.

- Webb, C. O., D. D. Ackerly, and S. W. Kembel. 2008. Phylocom: software for the analysis of phylogenetic
 community structure and trait evolution. Bioinformatics 24:2098-2100.
- 620 Westoby, M., D. S. Falster, A. T. Moles, P. A. Vesk, and I. J. Wright. 2002. Plant ecological strategies:
- some leading dimensions of variation between species. Annual Review of Ecology and Systematics33:125-159.
- White, F. 1976. The underground forests of Africa: a preliminary review. The Gardens' bulletin, Singapore
 29:57-71.
- 625 Zizka, A., N. Govender, and S. I. Higgins. 2014. How to tell a shrub from a tree: a life-history perspective
- from a South African savanna. Austral Ecology **39**:1-12.

627

Plant reproduction in a fire-prone ecosystem: traits selected

628

Giroldo, A.B.^{1,2}; Scariot, A.²; Massi, K.G.¹; Walter, B.M.T.²; Hoffmann, W.A.³

 629 1. Departamento de Ecologia, Universidade de Brasília, Caixa Postal 04457, 70919-970 Brasília, DF, Brazil. Corresponding author: aeltonbg@gmail.com; 2. Embrapa Recursos Genéticos e Biotecnologia, Laboratório de Ecologia e Conservação, Caixa Postal
 631 02372, 70770-900 Brasília, DF, Brazil; 3. Department of Plant and Microbial Biology, North Carolina State University, 2115 Gardner
 632 Hall, Box 7612, Raleigh, NC 27695, USA

633

634 Abstract:

635 How many species are able to reproduce after a fire event? Are some reproductive traits selected in fireprone ecosystems? These questions have intrigued researchers for a long time. We knew that savanna 636 diversification occurred in the last 10 Mya and involved development of underground organs, thick terminal 637 638 branches and bark, and resprout capacity. Small life forms represent, theoretically, the extreme of 639 adaptation in fire-prone ecosystems, and most of them are able to reproduce after fire events. Using 640 herbarium and literature data, we found that 2,058 species (16.6%) in Cerrado biome are able to reproduce 641 until one year after fire. The species represented 61% of the Cerrado families, and subshrubs represent 642 60% of the reproductive species after a fire, and trees 12%. Although subshrubs are the dominant 643 reproductive growth form in the Cerrado biome, surprisingly, the trees have higher chances of reproduction 644 after a fire event. "The biased point of view" could explain why the naturalist thought, that the subshrubs 645 reproduction, despite trees, are positively influenced by fire. We explained why trees reproduction are not negatively influenced by fire, using "fire as a pruning", and all traits correlated with tree survival in fire-prone 646 647 ecosystems. We explored the importance of pollination and dispersion syndromes in plants that reproduce 648 after fire. Reproduction of anemophilous species is not favored after fire events, however the number of pollinators is not negatively affected by fire, so there is not any reason to natural selection favor the wind-649 650 pollinated species after fire. Yet, we found an odds ratio in favor of zoochory species, and against autochory. 651 The wind-dispersed species is not significantly favored in species able to reproduce after a fire, probably 652 because there is a fast recovery of burnt areas, not favoring the long dispersion by wind.

Keywords: post-fire reproduction, pyrophytic species, Savanna evolution, Brazilian Savanna, *Cerrado*,
pollination and dispersion syndromes.

655

656 Introduction:

"In October 8, 1864, a Cerrado grassland was burned... in October 25 the Cerrado's soil was covered with

658 countless buds, and fresh and new flowers, I have never seen more beautiful grassland" (Warming 1908 -

page 90). The event related by Warming (1908) is a life history strategy of species in fire-prone ecosystems

660 (Figure 1). Savanna diversification occurred in the Miocene, together with the spread of C₄ grasses and

enhancement of fire frequency (Simon *et al.* 2009). During the savanna diversification, species with thick
bark, thick terminal branches, underground organs and resprout capacity were selected (Gottsberger &
Silberbauer-Gottsberger 2006a; Simon & Pennington 2012; Maurin *et al.* 2014), and some of them seem
to depend on fire for reproduction (Lamont & Downes 2011; Rissi 2016).

665 Post-fire reproduction events are most reported for small growth forms, because, theoretically, herbs and 666 subshrubs are more adapted to fire-prone ecosystems than large growth forms (Simon & Pennington 2012; 667 Maurin et al. 2014). The small growth forms invest proportionally large amount of energy in belowground 668 reserves (xylopodia) (Gottsberger & Silberbauer-Gottsberger 2006a), have a lower investment in 669 above ground growth and have an early investment in reproduction (Zizka et al. 2014). Apparently, the 670 induction of reproduction is not the result of thermal action or fertilization by ashes or gases emanating from 671 combustion, but from the effect of plant pruning at soil level (although, efficiently different, see Fidelis & 672 Blanco (2014)) (Coutinho 1990). While herbaceous forms increase flower production after fire (Munhoz & 673 Felfili 2005), woody forms usually decrease sexual reproduction (Coutinho 1982; Hoffmann 1998; García-674 Nunez et al. 2001).

675 A high percentage of woody species are zoochorous, when compared with herbaceous species that are 676 mostly anemochorous and autochorous (Batalha & Martins 2004; Ishara & Maimoni-Rodella 2011). 677 Anemochorous species could be favored after a fire event because the biomass reduction in the ground-678 layer allow seeds to disperse longer distances than when fire does not occur (Coutinho 1982, 1990). 679 Besides that, independently of the dispersal syndrome, the reduction of seed predators after fires can have 680 a positive effect on species fitness (Salazar et al. 2012) that are able to reproduce after fire. Understanding 681 species traits and growth forms that have high fitness in fire-prone ecosystems can highlight evidences of 682 the role of fire as an evolutionary force shaping plant adaptations (Bond & Scott 2010; Keeley et al. 2011; 683 Pausas & Schwilk 2012), and contribute to improve management in fire-prone ecosystems. In this context, 684 we quantified and identified all species able to reproduce in the Brazilian Savanna biome after fire events. 685 We asked: a) Which are the most able species to reproduce after the fire: savanna or forest species? b) 686 Are the small or large growth forms the most reproductive after a fire event? c) Is there any type of 687 pollination syndrome selected in species able to reproduce after a fire event? d) and dispersion syndrome? 688 We hypothesized that: a) most species that are able to reproduce after a fire event would be savanna 689 species, b) small growth forms, c) wind pollinated species and d) wind dispersed species. Yet, we tested if 690 there are some families with significant number of species reproducing after fire. The results are discussed 691 regarding savanna evolution and conservation.






Figure 1. (a) A natural grassland in the Brazilian Savanna a few months after a fire event in Distrito Federal, Brazil; (b)
Vellozia sp. (Velloziaceae), (c) Habranthus irwinianus (Amaryllidaceae), (d) Eriosema prorepens (Fabaceae), (e)
Lessingianthus sp. (Asteraceae), (f) Stryphnodendron pumilum (Fabaceae), (g) Lippia pumila (Verbenaceae), (h)
Bulbostylis paradoxa (Cyperaceae), (i) Monnina sp. (Polygalaceae), (j) Vochysia pumila (Vochysiaceae), (k) Palicourea
rigida (Rubiaceae), (l) Kielmeyera pumila (Clusiaceae), (m) Mimosa speciosissima (Fabaceae), (n) Anacardium humile
(Anacardiaceae) with fruits, (o) Hippeastrum goianum (Amaryllidaceae), (p) Mimosa radula (Fabaceae). Photographs:
A.B. Giroldo (a,j-l,p), M.F. Simon (b-i,o), H. Moreira (m) and I.L.P. Lima (n).

Able to reproduce after fire, stimulated by fire or fire-dependent flowering species:

701 To define if a species is fire stimulated it is necessary to conduct experiments with and without fire. These 702 type of studies were conducted in the Brazilian Savanna (see Araújo et al. 2013; Fidelis & Blanco 2014), 703 and produced valuable information about the effect of fire in flower production of some species. Using this 704 approach it is possible to affirm if the species produce more flowers in areas with fire than without fire (fire-705 stimulated flowering species), if it does not produce flowers (fire-inhibited flowering species) or even if the 706 production of flowers occurs just in areas with fire (a fire-dependent flowering species) (see Lamont & 707 Downes 2011). Although with our data was not possible to verify if a species is stimulated or dependent of 708 fire to reproduce, we can affirm that the species is not inhibited and is able to reproduce after a fire event. 709 We therefore considered here only species able to reproduce after fire.

710 Data acquisition and classification:

711 To create a list of species able to reproduce after a fire event (SAR) we checked two sources. We 712 accessed herbariums data using the speciesLink network (speciesLink 2015), and searched the English 713 words "fired", "fire", "burn" and "burned", the Portuguese words "queimada", "fogo", "incêndio", "queima", 714 "queimou", "queimado". We also searched for these words in the dataset from the large fire project 715 developed in the IBGE reserve, in Brasilia, Brazil (Miranda et al. 2011) for IBGE herbarium data is not 716 included at speciesLink network. We also verified if the species occurred in the Brazilian Savanna biome 717 (Cerrado) checking each name in the Brazilian Flora Website (List of Species of the Brazilian Flora 2015) 718 and replaced synonyms by accepted names. We considered as species able to reproduce after fire, 719 species that were found with reproductive structure (fruits or flowers) until one year after the fire event. 720 The second source was the literature; we did an exhaustive search checking all available papers, 721 seminars, short communications, and annals of events with data of species that reproduce after a fire 722 event. We stopped searching when the effort to find plants was exacerbated compared with the results. 723 As we collected the data from labels of herbarium specimens, we could not control the identification 724 errors, common in herbariums, however the voucher number was kept in the list, and the identification 725 can be checked in herbarium.

726 We verified the growth form of each species using the Brazil Flora website. As a species can be included 727 in more than one growth form type (Warming 1908), we conducted analyses using growth forms as 728 dummies, and classified them as subshrubs (herbs and subshrubs), shrubs, trees and vines. With 729 information from labels of herbarium specimens and specialists knowledge (in special the specialist B.M.T. 730 Walter) we classified species to either savanna/grassland or forest habitat. Savanna species were those 731 with predominant occurrence in fire-prone formations of Brazilian Savanna biome, including savannic and 732 grassland physiognomies. The forest species were those occurring mainly in forest physiognomies of the 733 Brazilian Savanna biome (see Ribeiro & Walter 2008). We classified the pollination and dispersal 734 syndromes of each genus with information from scientific literature. We considered genus as an appropriate 735 proxy of the species when data was not available for a given species. Plant pollination syndromes were

simplified into anemophily, entomophily and zoophily, and the dispersal syndromes into autochory,anemochory and zoochory.

738 Data Analysis:

739 We used basic statistics to describe the SAR patterns. To test if the families with higher number of species 740 also had more species reproducing after a fire event we used a zero-inflated regression model with negative 741 binomial distribution. Ignoring zero-inflation may generate an estimated parameter and standard error 742 biased, and the excessive number of zeros can cause overdispersion (Zuur et al. 2009). Subsequently, we 743 tested if the percentage of SAR by family was correlated with the number of species within the family using 744 a generalized linear model (GLM), with binomial distribution (link logit), and calculated the D² that is the 745 equivalent of R² (coefficient of determination) for generalized linear models (GLMs) (Guisan & Zimmermann 746 2000). To test the hypotheses: a) that plants in savanna are more likely to reproduce after fire than forest 747 species; b) that the small growth forms are most able to reproduce after fire than large forms; c) that the 748 wind pollination and d) wind dispersion syndromes are selected in species able to reproduce after a fire, 749 we built a generalized linear model (GLM), using the binomial distribution with link logit. The independent 750 variable in the model was transformed in dummies. This analysis allow us to include in the model species 751 occurring in more than one habitat, growth form, pollination and dispersal syndrome, and test the main 752 characteristics of species that reproduce after a fire in only one model. All epiphytic species were removed 753 from this model. The analyses were done with R program (R Development Core Team 2015), using the 754 packages pscl (Jackman 2015), car (Fox & Weisberg 2011) and modEva (Barbosa et al. 2016).

755 Brazilian Savanna biome or Savanna physiognomies:

756 The expression savanna is used to refer to physiognomies with trees and shrubs sparsed in a continuous grassy layer, without closed canopy (Ribeiro & Walter 2008), and fire-prone. Yet, we included in this concept 757 758 grassland formations (Ribeiro & Walter 2008), so the expression savanna refers to fire-prone ecosystems 759 (Figure 2). This expression differs from the expression Brazilian Savanna biome (named "Cerrado"), that 760 includes forested physiognomies, like Cerradão, gallery forest, deciduous and semi-deciduous forests 761 (Eiten 1972; Eiten 1978; Ribeiro & Walter 2008). The forest physiognomies (hereafter Forest) have closer 762 canopy if compared to savanna physiognomies, that suppresses the development of a grassy cover, mainly 763 C₄ grasses, the major determinant of fire spread/suppress along the savanna-forest gradient (Hoffmann et 764 al. 2012b; Just et al. 2015). Fire in Central Brazil forests is a casual event, and fire adaptations are poorly 765 developed in species there (Hoffmann et al. 2003), culminating in an environment tree/shrub species 766 dominated (Figure 2). Savanna species have an odds to reproduce after a fire 1400% higher than forest 767 species (Figure 3A), corroborating in part our first hypotheses, because forest species were not adversely 768 affected by fire, and did not reduce the reproductive chances (z = 0.097, p = 0.922) as we expected.

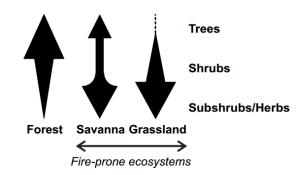


Figure 2. Differences in species number and abundance of growth forms in different vegetation formations within the

Brazilian savanna biome (*Cerrado*). The fire-prone ecosystems represent the savanna, where fire is one of the main
 factors determining species abundance and richness.

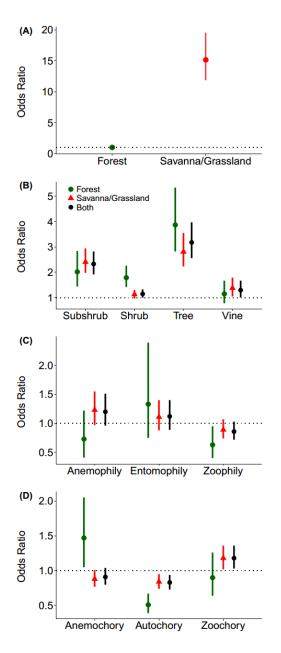
773 How many species can reproduce after a fire event?

774 We found that 2,058 species are able to reproduce until one year after a fire event in Cerrado biome 775 (Appendix 1), 1,942 species present in savanna, 455 in the Forest, and 342 common to both Forest and 776 savana. The number of reproductive species after a fire is 5 times higher than the number of species 777 reported in South Africa and Australia Savannas together (see Lamont & Downes 2011), and represent 778 more than 16% of the Cerrado Biome species. There are 181 families of Angiosperms in the Cerrado biome, 779 and at least 61% of them are able to reproduce after a fire event. The families Fabaceae, Asteraceae, 780 Poaceae and Orchidaceae had more than 100 species flowering after fire, and the ten families with the 781 highest number of SAR comprise 56.6% of total reproductive species (Table 1). The total number of species 782 reproducing after fire within a family is correlated with species richness within the family (z = -2.321, p =783 0.020) (Figure 4A), and although the results for the percentage of SAR by family was significant ($X^2 =$ 784 22.997, p < 0.001), the model had a poor adjust ($D^2 = 0.034$), and do not represent correctly our data (Figure 785 4B). Yet, when considering the relative number of reproductive species and families with more than 10 786 species, it is possible to observe the families that are very well adapted to fire-prone ecosystems. 787 Polygalaceae is an example (Table 1), with 46% of the species flowering after fire, and some of them just 788 flowering after fire events (see Pastore & Cavalcanti 2008); the diversification of the family happened near 789 the tips and rather it is related to the roots of the tree (Forest et al. 2007), which could means recent 790 diversification. Other prominent family is Vochysiaceae, with species very well distributed into Cerrado 791 biome (see Ratter et al. 2003), and 34% of them can reproduce after fire; this family is originated from 792 South American and did not diversify until ca. 60 m.yr. (Sytsma et al. 2004, Forest and Chase 2009). 793 Oxalidaceae and Malpighiaceae had about 32% of SARs. The high number of families able to reproduce 794 after fire could push up the evolution process in favor of these families, once the sexual reproduction is 795 linked directly with the process of adaptation and fitness enhancement (Barton & Charlesworth 1998; Otto 796 2009), mainly in ecosystems like the Brazilian Savanna where the fire normally occurs once every five years 797 (Gottsberger & Silberbauer-Gottsberger 2006a).

798 Is reproduction between growth forms differentially influenced by fire?

799 The small-sized growth forms are dominant in the group of species able to reproduce after fire, and almost 800 60% of the SARs could be classified as subshrubs, and only 12% as trees in *Cerrado* biome (Figure 5A). 801 However, the dominance of small growth forms is similar to that showed in the *Cerrado* biome (Figure 5B), 802 and when we investigated savanna physiognomies, surprisingly, we found that 1/3 of trees were able to 803 reproduce after a fire event, while just 1/4 of subshrubs had reproduced. In Forest, the differences were 804 higher, but not distinct, and less than 1/6 of trees and only 1/16 of subshrubs were able to reproduce until 805 one year after fire. The results of logistic regression with dummies point out same trend (Table 2), showing 806 that trees had an odd ratio higher than subshrubs, although both growth forms had high chances of 807 reproducing after a fire event (Figure 3B). These results mean that if an area has species equally distributed 808 in all life forms, the chances to find a tree reproducing after a fire is higher than to find a subshrub. This 809 statement did not corroborate the second hypothesis (b), that small life forms are most able to reproduce 810 than large growth forms after a fire event. We postulated some explanations about this result.

811 The first explanation could be called "the biased point of view", and could happen because when a naturalist 812 walks in a recently burnt field, the subshrubs are the most abundant growth form; they usually dominate 813 almost the whole landscape, covering all soil surface with vegetative parts and colorful flowers (Figure 1). 814 This pronounced cover could bias the naturalist view, who believes that subshrubs reproduction is positively 815 influenced by fire event, while the trees, that are sparse elements in the landscape, could be seen as 816 negatively influenced. The second explanation shows why trees reproduction was influenced by fire. If we 817 consider fire as an herbivorous (see Bond & Keeley 2005), analogously we could consider it as a pruning 818 agent, despite the fact that fire could kill more plants than pruning (see Kelly et al. 1997). Pruning plants is 819 a common practice in agriculture and gardening, which enhances the productivity, by the production of new 820 leaves with high photosynthesis capacity, reduction of dead parts, and production of new branches. Yet, 821 although fire can destroy the buds and promote top-kill, the savanna trees which had escaped from the fire-822 trap had thick terminal branches (Simon & Pennington 2012) and thick bark that protect the buds and 823 cambium, allowing a vigorous epicornic resprout after the fire event (Hoffmann et al. 2009; Lawes et al. 824 2011; Pausas 2015); these characteristic could allow trees to recovery their vegetative part and reproduce 825 after a fire event. However, this does not mean that trees are stimulated to reproduce after a fire (as we 826 have mentioned in the second section); the fire regime intensification reduces the relative importance of 827 sexual reproduction, and increases the importance of suckers in the vegetation and the most woody 828 individuals are kept in a non-reproductive state (the "gullivers") (Hoffmann 1998; Bond & Midgley 2001).



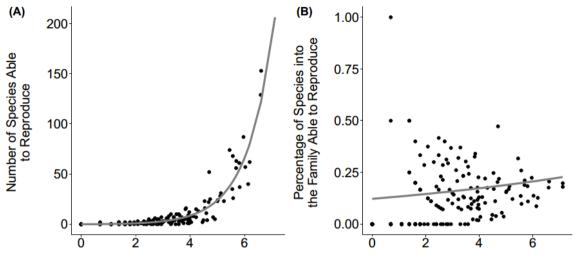
8	2	9
---	---	---

Figure 3. Odds ratio of species that reproduce after
fire in *Forest* and savanna (Savanna/Grassland)
(A), growth forms (B), pollination (C), and dispersal
syndromes (D) in the *Cerrado* biome. The dots
represent the mean and the arrows the confidence
interval (95%).

840	Table 1. 30th families with most species able to
841	reproduce after a fire event in the Cerrado biome;
842	the relative number of species in relation to the
843	diversity of the family within the Cerrado (Relative
844	to Family); and in relation of all plants able to
845	reproduce after fire (Relative to SAR).
_	

Families	# Species	Relative to Family	Relative to SAR
Fabaceae	245	0.198	0.119
Asteraceae	223	0.180	0.108
Poaceae	153	0.206	0.074
Orchidaceae	129	0.177	0.063
Euphorbiaceae	87	0.224	0.042
Malpighiaceae	74	0.318	0.036
Myrtaceae	68	0.260	0.033
Lamiaceae	63	0.211	0.031
Melastomataceae	62	0.127	0.030
Cyperaceae	61	0.184	0.030
Rubiaceae	57	0.137	0.028
Apocynaceae	56	0.189	0.027
Polygalaceae	52	0.473	0.025
Eriocaulaceae	40	0.087	0.019
Malvaceae	37	0.110	0.018
Convolvulaceae	35	0.136	0.017
Bignoniaceae	31	0.183	0.015
Lythraceae	28	0.170	0.014
Bromeliaceae	26	0.098	0.013
Amaranthaceae	25	0.219	0.012
Acanthaceae	24	0.159	0.012
Turneraceae	23	0.247	0.011
Velloziaceae	23	0.122	0.011
Verbenaceae	23	0.154	0.011
Solanaceae	22	0.204	0.011
Arecaceae	16	0.170	0.008
Vochysiaceae	16	0.340	0.008
Iridaceae	15	0.221	0.007
Oxalidaceae	15	0.326	0.007
Ochnaceae	13	0.176	0.006





847

Log Number of Species per family

Log Number of Species per family

Figure 4. Number of species able to reproduce after fire in *Cerrado* biome (A), and percentage of species
within the family able to reproduce per number of species per family (B). The dots represent observed data
and the lines the predict zero-inflated model (A), and logistic model (B).

Table 2. Result from the logistic regression model, with species able to reproduce after fire as a dependent
variable, and independent variable the physiognomies in *Cerrado* biome, *Forest* and savanna/ grassland
(savanna); growth forms, subshrub, shrub, tree and vine; pollination syndromes, anemophily, entomophily
and zoophily; and dispersal syndromes, anemochory, autochory and zoochory of plants in *Cerrado* biome.

Independent Variable	Estimate ± SE	z value	р
Forest	0.008 ± 0.078	0.097	0.922
Savanna/grassland	2.719 ± 0.127	21.366	< 0.001
Subshrub	0.844 ± 0.097	8.693	< 0.001
Shrub	0.142 ± 0.073	1.942	0.052
Tree	1.158 ± 0.112	10.377	< 0.001
Vine	0.262 ± 0.129	2.038	0.041
Anemophily	0.183 ± 0.116	1.579	0.114
Entomophily	0.110 ± 0.114	0.965	0.334
Zoophily	-0.148 ± 0.927	-1.602	0.109
Anemochory	-0.089 ± 0.068	-1.312	0.189
Autochory	-0.184 ± 0.064	-2.891	0.004
Zoochory	0.169 ± 0.070	2.401	0.016

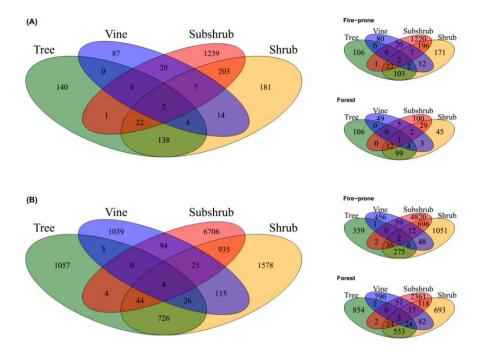




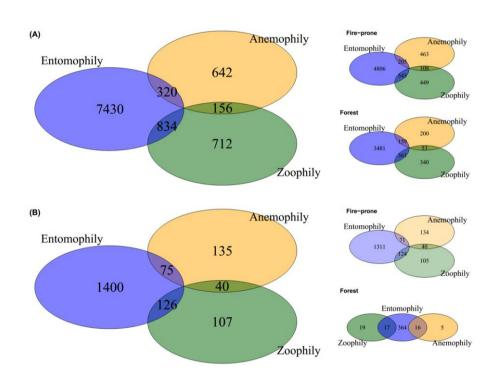
Figure 5. Number of species able to reproduce after a fire in each growth form (A); and in *Cerrado* biome(B), divided by fire-prone habitats (savanna) and *Forest*.

858 Pollination syndromes related with fire

859 The dominance of animal pollinated species (zoophily and entomophily species) and the 860 reduction of the anemophily syndrome found here (Figure 6A) may reflect the rainforest origin of 861 the Brazilian Savanna (Oliveira & Gibbs 2002). Although some families have different pollination 862 syndromes in the Forest and savanna physiognomies, generally the pollination traits are 863 conservative (see Gottsberger 1986) (Figure 6A); and many plants in the "Cerrado" have 864 polyphilic flowers, which are pollinated by taxa of totally unrelated groups (egg. by different bees 865 and flies or beetles), so the pollinators may be substituted depending upon the fauna composition 866 at a particular place (Gottsberger & Silberbauer-Gottsberger 2006b). Yet, there were not 867 differences in the odds ratio of pollination syndrome in species able to reproduce after a fire (Table 868 2 - Figure 3C and 6B), meaning that no syndrome is benefited in the availability of plants flowering 869 after fire events. Even when we built the model using just savanna (Savanna/Grassland) species 870 no syndrome appears with high or low odds ratio (Figure 3C), although the anemophily syndrome 871 was marginally significant (z = 1.706, p = 0.088). Moreover, using just Forest species, the zoophily 872 syndrome had an odds 37% smaller to reproduce than by chance (z = -2.099, p = 0.036). These 873 results did not corroborate the hypothesis (c), that the wind-pollinated species were selected in 874 species able to reproduce after fire. However, investigating the data by growth forms we found 875 that anemophilous species had an odd ratio significantly higher than the chance in vines 876 (z = 2.246, p = 0.025) and shrubs (z = 3.811, p < 0.001), and the odd ratio of entomophilous (z = -1.025)877 0.079, p = 0.038) and zoophilous trees (z = -2.422, p = 0.015) was smaller than by chance (Figure 878 7A). The evolution process could really favor the wind-pollinated plants if the fire negatively 879 affected the pollination guilds. However, the main effect of fire in pollination is the enhancement

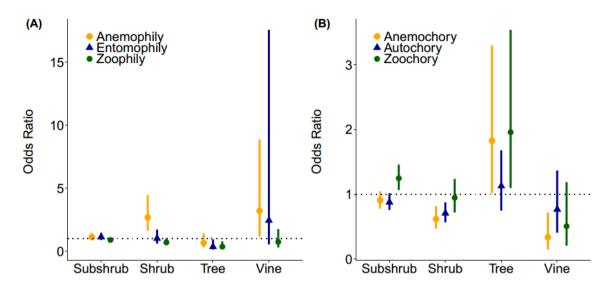
880 of it, because usually the number of plants that produce new flowers, mainly in herbaceous 881 stratum, increases (see Campbell et al. 2007; Van Nuland et al. 2013), and the rewards for 882 pollinators (pollen and nectar) are smaller in mature areas than in freshly burnt areas (Potts et al. 883 2003). However, probably this pattern is kept mainly because Cerrado species have polyphilic 884 flowers, and can be pollinated by multiple pollinators. Species that depends on solitary bees could 885 be negatively affected, since these type of pollinator is more specialist, and usually decrease in 886 abundance in recently burnt areas (see Ne'eman et al. 2000). The effects on species dependence 887 of specialist pollinators need to be investigated, as well as the effect of fire in all guilds of pollinator, 888 mainly in neotropical savanna, where fire frequency and species diversity are high.





890

Figure 6. Number of species in each pollination syndrome in *Cerrado* biome (A); able to reproduce into pollination syndromes (B), all of them separated by savanna (fire-prone) and *Forest* physiognomies.



893

Figure 7. Odds ratio of species able to reproduce after fire in pollination syndromes (A) and dispersal syndromes (B) of different growth forms in *Cerrado* biome.

896 **Dispersal syndromes related with fire:**

897 The environmental gradient affect the dispersal syndromes. At landscape level the wind 898 dispersion is related with nutrient and light availability, wherein the increased nutrient results in 899 the reduction of species wind dispersed, and increased light increases anemochorous species. 900 The zoochorous species have complex relations; while mammals dispersed species increase with 901 light availability, bird dispersed species decrease with light availability (Ozinga et al. 2004). As a 902 result of these relationships, and given the vegetation structure differences between Forest and 903 Brazilian savana physiognomies (see Ribeiro & Walter 2008), the dispersal syndromes are not 904 conserved between them. Instead, Forest physiognomies are dominated by zoochorous species, 905 while savanna physiognomies are dominated by anemochorous species (Figure 8A) (further 906 examples Gottsberger & Silberbauer-Gottsberger 2006b; Jacobi & Carmo 2011). However, when 907 referring to species able to reproduce after fire in Cerrado biome, zoochorous species had an 908 odds ratio higher than by chance, and autochorous species had a reduction in the odds ratio 909 (Table 2 – Figure 3D and 8B). These results are kept even in savanna (Autochory: z = -2.712, p 910 = 0.007; Zoochory: z = 2.257, p = 0.024), but not in *Forest*, where the anemochorous species had 911 an odd ratio higher than by chance (z = 2.262, p = 0.024), autochorous lower than by chance (z912 = -4.820, p < 0.001) and zoochorous were not significantly affected (z = -0.628, p = 0.530). We 913 did not find any pattern of dispersal syndromes with growth form; each growth form had a 914 predominant type of dispersion in SARs. Subshrubs showed high odds chance for zoochorous 915 species (z = 2.865, p = 0.004); shrubs had low odds ratio for anemochorous (z = -3.396, p =916 0.001) and autochorous (z = -3.108, p = 0.002); trees had high odds ratio in anemochorous (z = 917 2.030, p = 0.042) and zoochorous species (z = 2.252, p = 0.024); and vine had lower odds ratio than by chance for anemochorous species (z = -2.745, p = 0.006 - Figure 7B). 918

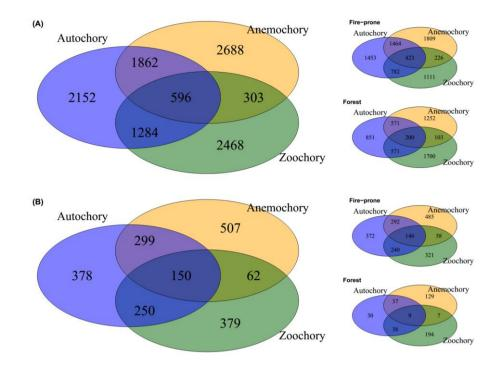


Figure 8. Number of species in each dispersal syndrome in *Cerrado* biome (A); able to reproduce after fire
into dispersal syndromes (B), all of them separated by savanna (fire-prone) and *Forest* physiognomies.

922 The dispersal strategy has a direct impact on species abundance, distribution and evolution. 923 When the quality of the environment varies in space and time, like in savannas, there is a selective 924 pressure for increased dispersion (Levin et al. 2003). The dispersion distance is widely different 925 between the dispersal modes; autochory dispersion do not favor long dispersion distance, while 926 the dispersion distance in zoochory is greatest, and wind dispersal syndrome is intermediate 927 (Thomson et al. 2011). Yet, the off-spring dispersal is also influenced by the community structure 928 (density), and it is more obvious in wind dispersed seeds, wherein if there is little physical 929 obstruction imposed by community architecture the seeds could be carried away from the parental 930 plant. In the Cerrado biome, usually after a fire event, there is a simplification of the landscape 931 structure; however the recovery of the structure is farther fast in savanna physiognomies than in 932 Forest, due to the adaptive differences between the physiognomies (see Hoffmann et al. 2003). 933 As the time between plant bloom and plant seed ripening is long for some species (for instance, 934 more than 9 months in Stryphnodendron pumilum, Andira vermifuga and Mimosa foliolosa, A. B. 935 Giroldo personal observation), usually the structure of the community in savanna have been 936 almost recovered (see Rissi 2016), so could not have selective pressure to favor anemochorous 937 species in this physiognomy. Instead of wind-dispersion syndrome, the zoochorous syndrome, 938 that ensure high dispersal distance, was favored there. On the other hand, the forest habitat is 939 not resilient to fire effects (see Hoffmann et al. 2012a; Pellegrini et al. 2015), requiring more time 940 for recovery the community structure, allowing long dispersal distance in species wind-dispersed, 941 that is favored in this physiognomy (Figure 6D).

942 Conservation efforts in fire-prone ecosystems and general conclusions:

943 The density of trees in the Cerrado biome varies greatly between dense and open physiognomies, 944 and fire, together with moisture and soil fertility is the major driver of vegetation type in savannas 945 (Haridasan 2008; Rossatto et al. 2012; Archibald et al. 2013; Lehmann et al. 2014). Many species 946 are dependent on fire to reproduce (Rissi 2016), or, at least, are not inhibited by it (Figure 5A). 947 On the other hand, fire suppression promotes savanna encroachment, with a reduction in 948 biodiversity, mainly in the herbaceous stratum, that is the most species rich (Figure 5B) (BFG 949 2015) and usually photophobic; changes the structure, with the arrival of fire-sensitive species; 950 and modifies the functioning of the Cerrado ecosystem (Durigan & Ratter 2016). Although, there 951 is not a single recommendation for fire management, the Cerrado biome, as well as others 952 neotropical savannas, needs to implement a fire management policy (Durigan & Ratter 2016). 953 This ecosystems have a history with fire, which promoted the diversification of many Cerrado 954 lineages (Simon et al. 2009) selecting many traits (Pausas & Schwilk 2012). Although we were 955 expecting a supremacy of subshrubs against trees in species that were able to reproduce after a 956 fire, we surprisingly discovered that trees are equally gualified and selected to reproduce after a 957 fire event. Trees, like subshrubs, are shaped and selected in fire-prone ecosystems. The 958 persistence of this growth form is ensured by many different traits that could assure their 959 reproduction. Our hypotheses that anemophily and anemochorous species were the syndromes 960 selected in species able to reproduce after a fire was not corroborated. Pollinators enhancement 961 after fire, and the fast recovery of the community structure could be the main causes of the 962 absence of selection pressure in favor of the wind pollination and dispersion syndrome. Many 963 plant families were able to reproduce after a fire, and some of them are good candidates to better 964 study the relations between fire-traits selection and evolution.

965

966 **References**:

- Araújo G.M., Amaral A.F., Bruna E.M., Vasconcelos H.L. (2013). Fire drives the reproductive
 responses of herbaceous plants in a Neotropical swamp. *Plant Ecology*, 214, 1479-1484.
- Archibald S., Lehmann C.E.R., Gómez-Dans J.L., Bradstock R.A. (2013). Defining pyromes and
 global syndromes of fire regimes. *Proceedings of the National Academy of Sciences*, 110,
 6442–6447.
- Barbosa A.M., Brown J.A., Jimenez-Valverde A., Real R. (2016). *modEvA: Model Evaluation and Analysis.* R package version 1.2.9/r100, http://R-Forge.R-project.org/projects/modeva/.
- Barton N.H., Charlesworth B. (1998). Why Sex and Recombination? Science, 281, 1986-1990.
- Batalha M.A., Martins F.R. (2004). Reproductive phenology of the cerrado plant community in
- 976 Emas National Park (Central Brazil). Australian Journal of Botany, 52, 149-161.
- BFG (2015). Growing knowledge: an overview of seed plant diversity in Brazil. *Rodriguésia*, 66, 2-29.
- Bond W.J., Keeley J.E. (2005). Fire as a global 'herbivore': the ecology and evolution of
 flammable ecosystems. *Trends in Ecology & Evolution*, 20, 387-394.
- Bond W.J., Midgley J.J. (2001). Ecology of sprouting in woody plants: the persistence niche.
 Trends in Ecology & Evolution, 16, 45-51.
- Bond W.J., Scott A.C. (2010). Fire and the spread of flowering plants in the Cretaceous. *New Phytologist*, 188, 1137-1150.

- Campbell J.W., Hanula J.L., Waldrop T.A. (2007). Effects of prescribed fire and fire surrogates
 on floral visiting insects of the blue ridge province in North Carolina. *Biological Conservation*,
 134, 393-404.
- Coutinho L.M. (1982). Ecological effects of fire in Brazilian Cerrado. In: *Ecology of Tropical* Savannas (eds. Huntley BJ, Walker BH). Springer Berlin, pp. 273-291.
- Coutinho L.M. (1990). Fire in the Ecology of the Brazilian Cerrado. In: *Fire in the Tropical Biota* (ed. Goldammer J). Springer Berlin Heidelberg, pp. 82-105.
- 992 Durigan G., Ratter J.A. (2016). The need for a consistent fire policy for Cerrado conservation.
 993 *Journal of Applied Ecology*, 53, 11-15.
- Eiten G. (1972). The Cerrado Vegetation of Brazil. *Botanical Review*, 38, 201-341.
- Eiten G. (1978). Delimitation of the Cerrado concept. Vegetatio, 36, 169-178.
- Fidelis A., Blanco C. (2014). Does fire induce flowering in Brazilian subtropical grasslands?
 Applied Vegetation Science, 17, 690-699.
- Forest F., Chase M.W. (2009). Eurosid I. In: *The timetree of life* (eds. Hedges SB, Kumar S).
 Oxford University Press New York, pp. 188-196.
- Forest F., Chase M.W., Persson C., Crane P.R., Hawkins J.A., Conti E. (2007). The role of biotic and abiotic factors in evolution of ant dispersal in the Milkwort family (Polygalaceae). *Evolution*, 61, 1675-1694.
- Fox J., Weisberg S. (2011). An {R} Companion to Applied Regression. Second Edition edn. Sage,
 Thousand Oaks, CA.
- García-Nunez C., Azócar A., Silva J.F. (2001). Seed production and soil seed bank in three
 evergreen woody species from a neotropical savanna. *Journal of Tropical Ecology*, 17, 563 576.
- Gottsberger G. (1986). Some pollination strategies in neotropical savannas and forests. *Plant Systematics and Evolution*, 152, 29-45.
- 1010 Gottsberger G., Silberbauer-Gottsberger I. (2006a). Life in the Cerrado, a South American
 1011 Tropical Seasonal Ecosystem: origin, structure, dynamics and plant use. Reta Verlag,
 1012 England.
- 1013 Gottsberger G., Silberbauer-Gottsberger I. (2006b). Life in the Cerrado, a South American
 1014 Tropical Seasonal Ecosystem: pollination and seed dispersal. Reta Verlag, England.
- Guisan A., Zimmermann N.E. (2000). Predictive habitat distribution models in ecology. *Ecological Modelling*, 135, 147-186.
- Haridasan M. (2008). Nutritional adaptations of native plants of the cerrado biome in acid soils.
 Brazilian Journal of Plant Physiology, 20, 183-195.
- Hoffmann W.A. (1998). Post-burn reproduction of woody plants in a neotropical savanna: the
 relative importance of sexual and vegetative reproduction. *Journal of Applied Ecology*, 35,
 422-433.
- Hoffmann W.A., Adasme R., Haridasan M., Carvalho M.T., Geiger E.L., Pereira M.A.B., Gotsch
 S.G., Franco A.C. (2009). Tree topkill, not mortality, governs the dynamics of savanna-forest
 boundaries under frequent fire in Central Brazil. *Ecology*, 90, 1326-1337.
- Hoffmann W.A., Geiger E.L., Gotsch S.G., Rossatto D.R., Silva L.C.R., Lau O.L., Haridasan M.,
 Franco A.C. (2012a). Ecological thresholds at the savanna-forest boundary: how plant traits,
 resources and fire govern the distribution of tropical biomes. *Ecology Letters*, 15, 759-768.
- Hoffmann W.A., Jaconis S.Y., McKinley K.L., Geiger E.L., Gotsch S.G., Franco A.C. (2012b).
 Fuels or microclimate? Understanding the drivers of fire feedbacks at savanna–forest
 boundaries. *Austral Ecology*, 37, 634-643.
- 1031 Hoffmann W.A., Orthen B., Nascimento P.K.V. (2003). Comparative fire ecology of tropical savanna and forest trees. *Functional Ecology*, 17, 720-726.
- Ishara K.L., Maimoni-Rodella R.d.C.S. (2011). Pollination and dispersal systems in a Cerrado
 remnant (Brazilian Savanna) in Southeastern Brazil. *Brazilian Archives of Biology and Technology*, 54, 629-642.
- Jackman S. (2015). pscl: Classes and Methods for R Developed in the Political Science
 Computational Laboratory, Stanford University. Department of Political Science, Stanford
 University. Stanford, California. R package version 1.4.9.
- Jacobi C.M., Carmo F.F. (2011). Life-forms, pollination and seed dispersal syndromes in plant communities on ironstone outcrops, SE Brazil. *Acta Botanica Brasilica*, 25, 395-412.
- Just M.G., Hohmann M.G., Hoffmann W.A. (2015). Where fire stops: vegetation structure and
 microclimate influence fire spread along an ecotonal gradient. *Plant Ecology*, 1-14.
- Keeley J.E., Pausas J.G., Rundel P.W., Bond W.J., Bradstock R.A. (2011). Fire as an evolutionary
 pressure shaping plant traits. *Trends in Plant Science*, 16, 406-411.

- Kelly P., Reid N., Davies I. (1997). Effects of experimental burning, defoliation, and pruning on survival and vegetative resprouting in Mistletoes (*Amyema miquelii* and *Amyema pendula*). *International Journal of Plant Sciences*, 158, 856-861.
- Lamont B.B., Downes K.S. (2011). Fire-stimulated flowering among resprouters and geophytes
 in Australia and South Africa. *Plant Ecology*, 212, 2111-2125.
- Lawes M.J., Adie H., Russell-Smith J., Murphy B., Midgley J.J. (2011). How do small savanna trees avoid stem mortality by fire? The roles of stem diameter, height and bark thickness.
 Ecosphere, 2, 1-13.
- Lehmann C.E.R., Anderson T.M., Sankaran M., Higgins S.I., Archibald S., Hoffmann W.A., Hanan N.P., Williams R.J., Fensham R.J., Felfili J., Hutley L.B., Ratnam J., San Jose J., Montes R., Franklin D., Russell-Smith J., Ryan C.M., Durigan G., Hiernaux P., Haidar R., Bowman D.M.J.S., Bond W.J. (2014). Savanna vegetation-fire-climate relationships differ among continents. *Science*, 343, 548-552.
- Levin S.A., Muller-Landau H.C., Nathan R., Chave J. (2003). The ecology and evolution of seed
 dispersal: a theoretical perspective. *Annual Review of Ecology, Evolution, and Systematics*,
 34, 575-604.
- List of Species of the Brazilian Flora (2015). List of Species of the Brazilian Flora, Jardim Botânico
 do Rio de Janeiro. URL br/>http://floradobrasil.jbrj.gov.br/>http://floradobrasil.jbrj.gov.br/>http://floradobrasil.jbrj.gov.br/>http://floradobrasil.jbrj.gov.br/>http://floradobrasil.jbrj.gov.br/
- Maurin O., Davies T.J., Burrows J.E., Daru B.H., Yessoufou K., Muasya A.M., van der Bank M.,
 Bond W.J. (2014). Savanna fire and the origins of the 'underground forests' of Africa. *New Phytologist*, 204, 201-214.
- Miranda H.S., Sato M.N., Andrade S.M.A., Neves B.M.C., Quesada C.A.N., Andrade L.A.Z.,
 Ramos A.E., Medeiros M.B., Santos A.J.B., Silva P.C., Maia J.M.F. (2011). Projeto Fogo. In: *Reserva Ecológica do IBGE* (ed. Ribeiro ML). Instituto Brasileiro de Geografia e Estatística IBGE Rio de Janeiro RJ, pp. 162-177.
- Munhoz C.B.R., Felfili J.M. (2005). Fenologia do estrato herbáceo-subarbustivo de uma comunidade de campo sujo na Fazenda Água Limpa no Distrito Federal, Brasil. Acta Botanica Brasilica, 19, 979-988.
- 1073 Ne'eman G., Dafni A., Potss S.G. (2000). The effect of fire on flower visitation rate and fruit set in four core-species in east Mediterranean scrubland. *Plant Ecology*, 146, 97-104.
- 1075 Oliveira P.E., Gibbs P.E. (2002). Pollination and reproductive biology in Cerrado plant
 1076 communities. In: *The Cerrados of Brazil: ecology and natural history of a neotropical savanna* 1077 (eds. Oliveira PS, Marquis RJ). Columbia University Press New York, pp. 329-347.
- 1078 Otto Sarah P. (2009). The evolutionary enigma of sex. *The American Naturalist*, 174, S1-S14.
- 1079 Ozinga W.A., Bekker R.M., Schaminée J.H.J., Van Groenendael J.M. (2004). Dispersal potential 1080 in plant communities depends on environmental conditions. *Journal of Ecology*, 92, 767-777.
- Pastore J.F.B., Cavalcanti T.B. (2008). A New Species of *Polygala* (Polygalaceae) from Brazil.
 Novon: A Journal for Botanical Nomenclature, 18, 90-93.
- 1083 Pausas J.G. (2015). Bark thickness and fire regime. *Functional Ecology*, 29, 315-327.
- 1084 Pausas J.G., Schwilk D. (2012). Fire and plant evolution. New Phytologist, 193, 301-303.
- Pellegrini A.F.A., Hedin L.O., Staver A.C., Govender N. (2015). Fire alters ecosystem carbon and nutrients but not plant nutrient stoichiometry or composition in tropical savanna. *Ecology*, 96, 1275-1285.
- Potts S.G., Vulliamy B., Dafni A., Gidi N.e., O'Toole C., Roberts S., Willmer P. (2003). Response
 of plant-pollinator communities to fire: changes in diversity, abundance and floral reward
 structure. *Oikos*, 101, 103-112.
- 1091 R Development Core Team (2015). R: a language and environment for statistical computing. In.
 1092 R Foundation for Statistical Computing Vienna.
- Ratter J.A., Bridgewater S., Ribeiro J.F. (2003). Analysis of the floristic composition of the
 Brazilian Cerrado vegetation III: comparison of the woody vegetation of 376 areas. *Edinburgh Journal of Botany*, 60, 57-109.
- 1096 Ribeiro J.F., Walter B.M. (2008). As principais fitofisionomias de Cerrado. In: *Cerrado: ecologia* 1097 *e flora* (eds. Sano SM, Almeida SP, Ribeiro JF). Embrapa Informação Tecnológica, Embrapa
 1098 Cerrados Planaltina, DF, pp. 151-212.
- 1099 Rissi M.N. (2016). Efeito da época da queima na dinâmica de campo sujo de Cerrado. In: *Biologia* 1100 *Vegetal*. Universidade Estadual Paulista "Júlio de Mesquita Filho" Rio Claro, p. 128.
- Rossatto D.R., Silva L.R.C., Villalobos-Vega R., Sternberg L.d.S.L., Franco A.C. (2012). Depth of
 water uptake in woody plants relates to groundwater level and vegetation structure along a
 topographic gradient in a neotropical savanna. *Environmental and Experimental Botany*, 77,
 259-266.

- Salazar A., Goldstein G., Franco A., Miralles-Wilhelm F. (2012). Seed limitation of woody plants
 in Neotropical savannas. *Plant Ecology*, 213, 273-287.
- Simon M.F., Grether R., Queiroz L.P., Skema C., Pennington R.T., Hughes C.E. (2009). Recent assembly of the Cerrado, a neotropical plant diversity hotspot, by in situ evolution of adaptations to fire. *Proceedings of the National Academy of Sciences*, 106, 20359-20364.
- Simon M.F., Pennington T.R. (2012). Evidence for adaptation to fire regimes in the Tropical
 Savannas of the Brazilian Cerrado. *International Journal of Plant Sciences*, 173, 711-723.
- 1112 speciesLink (2015). speciesLink network. URL <http://www.splink.org.br>
- Sytsma K.J., Litt A., Zjhra M.L., Pires J.C., Nepokroeff M., Conti E., Walker J., Wilson P.G. (2004).
 Clades, clocks, and continents: historical and biogeographical analysis of Myrtaceae, Vochysiaceae, and relatives in the Southern Hemisphere. *International Journal of Plant Sciences*, 165, S85-S105.
- 1117 Thomson F.J., Moles A.T., Auld T.D., Kingsford R.T. (2011). Seed dispersal distance is more 1118 strongly correlated with plant height than with seed mass. *Journal of Ecology*, 99, 1299-1307.
- Van Nuland M.E., Haag E.N., Bryant J.A.M., Read Q.D., Klein R.N., Douglas M.J., Gorman C.E.,
 Greenwell T.D., Busby M.W., Collins J., LeRoy J.T., Schuchmann G., Schweitzer J.A., Bailey
 J.K. (2013). Fire promotes pollinator visitation: implications for ameliorating declines of
 pollination services. *PLoS ONE*, 8, e79853.
- 1123 Warming E. (1908). *Lagoa Santa: contribuição para a geographia phytobiologica*. Imprensa 1124 Official do Estado de Minas Geraes, Belo Horizonte.
- 1125 Zizka A., Govender N., Higgins S.I. (2014). How to tell a shrub from a tree: a life-history 1126 perspective from a South African savanna. *Austral Ecology*, 39, 1-12.
- 1127 Zuur A., Ieno E.N., Walker S., Saveliev A.A., Smith G.M. (2009). Zero-truncated and zero-inflated
- 1128 models for count data. In: *Mixed Effects Models and Extensions in Ecology with R* (eds. Zuur
- 1129 A, Ieno EN, Walker S, Saveliev AA, Smith GM). Springer New York, pp. 261-294.

- 1130 Appendix 1. Species able to reproduce after a fire in Brazilian *Cerrado* with growth form, 1131 physiognomies, pollination and dispersion syndromes, type of fruit and references where the 1132 dispersions syndromes where found.
- 1133
- As data is too large, we attached it in a server. To access it contact the main author.
- 1135
- 1136

Small plants, great strategies: a complex history about congeneric pairs and grass competition in a Neotronical savanna

1138 1139

and grass competition in a Neotropical savanna

Giroldo, A.B.^{1,2,3}; Scariot, A.³; Ferreira, J.B.^{1,3}; Moser, P.^{1,3}, Hoffmann, W.A.⁴

1140 1141

1142

1143

 Departamento de Ecologia, Universidade de Brasília, Caixa Postal 04457, 70919-970 Brasília, DF, Brazil;
 Corresponding author: aeltonbg@gmail.com; 3. Embrapa Recursos Genéticos e Biotecnologia, Laboratório de Ecologia e Conservação, Caixa Postal 02372, 70770-900 Brasília, DF, Brazil; 4. Department of Plant and Microbial

- Biology, North Carolina State University, 2115 Gardner Hall, Box 7612, Raleigh, NC 27695, USA
- 1144

1145 Abstract:

Competition, facilitation and niche partition drive ecosystem biodiversity and allow the 1146 coexistence of multiple growth forms. The models that investigated this coexistence in Neotropical 1147 savanna focus primarily in tree-grass coexistence, and although subshrubs and dicot herbs 1148 1149 represent more than 50% of all species, they normally are ignored in coexistence models or 1150 incorporated as part of grass stratum. We investigated the effect of grasses in tree and subshrub 1151 survival and growth, including the interaction of congeneric pairs of trees and subshrubs, in an 1152 experiment split-plot designed. Congeneric pairs are phylogenetic correlated, usually sharing 1153 traits that enhance the competitive forces. We found that congeneric pairs competition and grass 1154 competition changed growth and survival of the species. Although the effect of grass and 1155 congeneric pair competitive forces had been synergetic for tree survival, they were attenuated for trees and subshrubs growth when they were together and no effect was detected. We suggest 1156 1157 that trees and subshrubs could establish in savanna by the presence of root gaps. Once the trees 1158 are established in these gaps and out of the fire-trap they change the conditions under canopy 1159 and facilitate the establishment of new trees. The subshrubs could have an advantage against 1160 trees because they can reproduce earlier, and they are more fertile, with more chances to arise in patches with root gap. Yet, the fire frequency plays an important effect in biodiversity, 1161 1162 particularly subshrubs, because it avoids savanna encroachment.

1163

Keywords: grass-subshrub-tree, Brazilian Savanna, coexistence, niche partition.

1164

1165 Introduction:

1166 Competition both intraspecific and interspecific is one of the major forces determining the 1167 abundance and distribution of plant species and the plant communities biodiversity (Tilman 2009). 1168 The competitive exclusion principle says that even small advantages may result in species 1169 exclusion when two species occupy the same niche (Gauze 1934; Hardin 1960). Savannas, that 1170 cover 20% of the world land, are formed by different coexistent growth forms (see Gottsberger & 1171 Silberbauer-Gottsberger 2006; Maurin et al. 2014), some of them are closely related species, 1172 usually sharing morphological and physiological traits because of phylogenetic relatedness 1173 (Blomberg et al. 2003), which enhances the resource competition.

1174 Scientific literature has widely demonstrated the process that could reduce the competition in 1175 savannas and that mediate tree-grass coexistence (see Scholes & Archer 1997; Rodríguez-Iturbe 1176 et al. 1999; Higgins et al. 2000; Accatino et al. 2010; Dantas et al. 2013; Accatino et al. 2016). In 1177 summary, these models highlight that tree-grass coexistence is mediated by fire regime and could 1178 be influenced by climate, soil and grazing. Usually, the reduction of fire frequency promotes the 1179 savanna encroachment, and the established trees could change the microclimate (Rossatto & 1180 Rigobelo 2016), contributing to avoid fire spread. On the other hand, increased fire frequency 1181 could promote grass spread, reducing tree cover in savanna ecosystems (Hoffmann et al. 2012).

- 1182 Although, these models explain very well the tree-grass coexistence, savannas cannot be 1183 summarized only by trees and grasses, instead the herbaceous strata (hereafter subshrubs) is the most important element in open habitats, covering the entire ground, with a high richness and 1184 1185 density of species (Filgueiras 2002). Current data for the Cerrado indicates that at least 7,654 species are subshrubs and dicots herbs (51%), excluding 3,380 shrubs, 1,276 vines and 742 1186 1187 grasses species, and trees represent just 1,790 of all species (BFG 2015). Therefore, tree-grass 1188 models have incorporated just 19% of the total biodiversity in savannas, although some models 1189 consider subshrubs as part of the grass strata. The incorporation of subshrubs in the same 1190 category of grasses could make sense, since 97% of the herbaceous strata (subshrubs + 1191 grasses) is consumed in fire events (Miranda et al. 2002). However, grass, subshrubs and trees 1192 differ in some leaf anatomical traits (Rossatto et al. 2015; Díaz et al. 2016) and in some 1193 ecophysiological traits related to water access (Nippert & Knapp 2007; Rossatto et al. 2013), 1194 biomass allocation and seed biomass (Díaz et al. 2016). These differences indicate that 1195 subshrubs and grasses have different life-history strategies and therefore should be considered 1196 as separate units.
- 1197 Trees and subshrubs when adults could mediate their establishment by facilitation or difficult it by 1198 competition. Usually, both growth forms can modify the microclimate and nutritional conditions 1199 under canopy (Scholes & Archer 1997; Rossatto & Rigobelo 2016), and it has been reported that adult trees can facilitate the establishment of subshrubs (Barnes & Archer 1999). However once 1200 1201 established, they would compete with each other, and when the adult tree dies a new one could 1202 not be established under the canopy of subshrubs (Barnes & Archer 1999). This inhibition of 1203 establishment happens because most of the trees are shade intolerant, differently from subshrubs 1204 that can tolerate some levels of shade. Although, the literature describes at least the effects of 1205 adults in seedling establishment, we do not know the effect of seedling competition of both growth 1206 forms. We expected that the growth forms compete with each other because they share common 1207 traits since they are phylogenetically correlated, but we do not know who the superior competitor 1208 is.

We conducted an experiment to test the effect of grass competition on tree and subshrub establishment and growth. Furthermore, we tested the effect of tree and subshrubs competition, and the combination of their competition with grass competition in a split-plot design experiment. We know that seedling recruitment is a critical life-history stage, mainly for plants with long life 1213 (Scholes & Archer 1997; Sankaran et al. 2004), and we had different assumptions for the effect 1214 of grass in trees and subshrubs. First, we hypothesize that the trees and subshrubs seedlings will 1215 not differ against grass competition because the growth forms are very similar in this ontogenetic stage, and both will be negatively affected. The negative effect would happen because grasses 1216 1217 can reduce the available water, nutrient and photosynthetic active radiation (PAR), as it has been 1218 reported in other studies (Jurena & Archer 2003; Wardle & Peltzer 2003; Riginos 2009). The 1219 second hypotheses is that trees are able to grow and develop a deep root system (Kambatuku et 1220 al. 2013), even in the beginning of development (Silveira et al. 2013), so they will be less affected 1221 by grass competition than subshrubs, that compete with grass in the upper soil layers.

1222

1223 Methods:


1224 - Species selection and experimental design

1225 We selected three congeneric pairs that represent subshrub and tree growth forms in the Cerrado 1226 biome (Table 1). We used the native grass Paspalum atratum in the experiment, which can be found in almost all Cerrado biome (Maciel et al. 2009). Grass seeds were obtained from the 1227 1228 Brazilian Agricultural Research Corporation (Embrapa), and seeds of most congeneric pairs were 1229 collected in Brasília, Distrito Federal, Brazil. Exceptions were the seeds of C. oblongifolia 1230 collected in Chapada Gaúcha, Minas Gerais and A. humile collected in Grão Mogol, Minas Gerais. 1231 We collected seeds between November 2013 and July 2014. We sown them in polyethylene bags 1232 with 20 cm diameter and 40 cm deep. The grass was sown five months before the other species, 1233 on February 2014. Separation between plots with and without grass ensured that shadow effect. 1234 promoted by grass, occurred just in plots with grass (Figure 1). Stryphnodendron spp. seeds were 1235 immersed in sulfuric acid for 5 minutes to break the physical dormancy. We used as substrate 70% oxisol subsoil (40 cm deep or more) mixed with 30% of washed sand, without any other 1236 1237 nutrient. The experiment was conducted in a green house, with automatic irrigation system (~ 7 1238 mm/day).

1239 Table 1. Species sown in a competition experiment between grass vs subshrub vs tree in Cerrado biome.

Family	Species	Growth Form	Habitat
Anacardiaceae	Anacardium humile	Subshrub	savanna
Anacardiaceae	A. occidentale	Tree	forest/savanna
Fabaceae	Stryphnodendron pumilum	Subshrub	savanna
Fabaceae	S. adstringens	Tree	forest/savanna
Fabaceae	Copaifera oblongifolia	Subshrub	forest/savanna
Fabaceae	C. langsdorffii	Tree	forest/savanna
Poaceae	Paspalum atratum	Grass	savanna

1241 The experiment design was split-plot, with and without grass competition (G+; G-); with and 1242 without congeneric pair competitor (C+; C-) (Figure 1); and with two growth forms, tree and 1243 subshrubs (T; S). Each species was sown 16 times alone in each plot and together with its 1244 congeneric pair 16 times, in both cases with and without grass.



1245

Figure 1. Scheme of competition experiment including six species of trees and subshrubs. Each rectangle represents a bag, colors represent species, and rectangles with mixed colors represent a combination of congeneric pairs. The grass (*Paspalum atratum*) was sown in three plots.

1249

1250 - Data collection and statistical analysis:

1251 After one year, we collected the biomass in two bags per plot. The subshrub and tree seedlings 1252 were divided in shoot and root part, dried in a dry chamber at 70°C per 72 h (Pérez-Harguindeguy 1253 et al. 2013), and weighed in a precision scale (0.0001 g). After a year and a half, we counted all 1254 plants alive in each bag to verify if competition had affected trees and subshrubs survival. We 1255 used a linear mixed model to verify if the root:shoot ratio, shoot and root and total plant biomass 1256 were different between growth forms (S; T), and were affected by grass (G+; G-) or by congeneric 1257 pair (C+; C-) competition. The genus was used as a random factor in the models. To verify if the 1258 survival rate was affected by grass and congeneric pair competition, and the difference between

the growth forms we used a generalized linear mixed model, with a binomial distribution. Thegenus was used as a random factor. All analyses were done in R program (R Development Core

1261 Team 2015) using the packages Ime4 (Bates et al. 2015) and car (Fox & Weisberg 2011).

1262

1263 Results:

1264 - Survival rate:

We found that the survival rate was affected by congeneric pair competition ($\chi^2 = 11.416$, p < 0.001), but was not affected by grass ($\chi^2 = 0.224$, p = 0.621), or between growth forms ($\chi^2 = 434$, p = 0.510). There was interaction between some factors (Table 1), and after exploring them we found that grass competition affected trees survival ($\chi^2 = 4.375$, p = 0.036), but not subshrubs (χ^2 = 1.886, p = 0.170). Yet, the effect of grass just exist together with congeneric pair competition, and only for tree growth form ($\chi^2 = 19.700$, p < 0.001 – Figure 2A).

1271

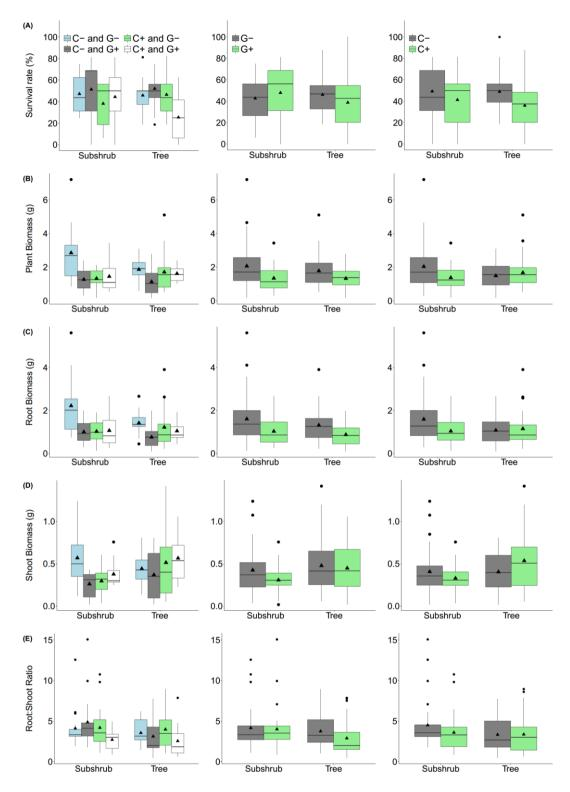
1272 Table 2. Effect of congeneric competition (CC), grass competition (GC), growth form (GF) on the survival 1273 rate and biomass of three congeneric pairs of species from the Brazilian Savanna. Statistic χ^2 is from 1274 generalized linear model (GLM) with binomial distribution, and F is from ANOVA.

Factors	Survival rate	Plant Total Biomass	Root Biomass	Shoot Biomass	Shoot:Root Ratio
GC	χ ² = 0.224	F _{1,118} = 21.557***	F _{1,119} = 20.232***	F _{1,116} = 13.755***	F _{1,116} = 4.223*
СС	χ ² = 11.416***	$F_{1,118} = 4.323^*$	F _{1,119} = 5.725*	$F_{1,116} = 1.036$	F _{1,116} = 1.351
GF	χ ² = 0.434	$F_{1,2} = 0.489$	F _{1,2} = 2.362	$F_{1,2} = 0.535$	$F_{1,2} = 0.891$
GC:CC	χ ² = 4.033*	F _{1,118} = 9.748**	F _{1,119} = 8.162**	$F_{1,116} = 8.423^{**}$	$F_{1,116} = 0.836$
GC:GF	$\chi^2 = 6.214^*$	$F_{1,120} = 0.136$	$F_{1,120} = 0.001$	$F_{1,116} = 0.770$	$F_{1,116} = 3.711$
CC:GF	χ² = 0.578	$F_{1,120} = 6.551^*$	$F_{1,120} = 4.921^*$	$F_{1,116} = 2.960$	F _{1,116} = 1.857
GC:CC:GF	$\chi^2 = 6.406^*$	F _{1,116} = 0.031	$F_{1,116} = 0.017$	$F_{1,117} = 0.358$	$F_{1,117} = 0.745$

1275 Significance statistical values: * $p \le 0.05$; ** $p \le 0.01$; *** $p \le 0.001$.

1276 - Plant Biomass:

1277 Grass and congeneric pairs competition affected negatively the plant biomass in almost all the 1278 factors analyzed (Table 2 - Figure 2B-E), and there were interactions between the congeneric 1279 pairs and grass competition, and between congeneric pairs competition and growth forms. Congeneric pair competition affected subshrubs plant total biomass ($F_{1.60} = 10.455$, p = 0.002) 1280 1281 and root biomass ($F_{1,60} = 10.996$, p = 0.001), but not the tree plant biomass ($F_{1,60} = 0.135$, p = 1282 0.714) or tree root biomass ($F_{1.60} = 0.001$, p = 0.999). Moreover, the negative effect of grass and 1283 congeneric pair competition just occurred when applied alone. When grass competition was analised as a treatment the congeneric pair competition did not affect plant total biomass ($F_{1.52}$ = 1284 0.120, p = 0.731), root biomass ($F_{1,53} = 0.399$, p = 0.530) or shoot biomass ($F_{1,52} = 0.115$, p = 1285 1286 0.735). The inverse was equally true, when the congeneric pair competition was present the grass did not exert any effect on plant total biomass ($F_{1.54} = 0.266$, p = 0.608), root plant biomass ($F_{1.47}$ 1287 = 0.015, p = 0.903) or shoot biomass ($F_{1,52}$ = 0.036, p = 0.850) (Figure 2B-D). 1288 1289



1290

Figure 2. A) Survival rate, B) Plant Biomass, C) Root Biomass, D) Shoot Biomass and E) Shoot:Root ratio of subshrubs and trees separated by grass competition (presence - G+, absent - G-), and congeneric pair competition (presence - C+, absent - C-). The box plots indicate median, quartiles, and data range. Dots denote outliers and triangles means.

1295 Discussion:

1296 Coexistence of multiple growth forms in savannas is possible by a combination of niche 1297 segregation, intra and inter growth forms competition, asymmetry of competition and frequent 1298 disturbance, particularly fire (Scholes & Archer 1997; Rossatto et al. 2015; Accatino et al. 2016). 1299 Yet, the multiple competitive forces carried out by a mix of species can attenuate the intensity that 1300 exist in pairwise competition, and ensure the coexistence (Aschehoug & Callaway 2015). The 1301 attenuated effect seems to happen in our study when the competitive negative effect of grass 1302 inhibits the effect of congeneric pair competition, and vice-versa, in plant biomass (Figure 2B-D). Oppositely, the effect of both competitive factors seems to be synergetic when related with tree 1303 1304 survival (Figure 2A).

1305 The grass competition reduced trees and subshrubs growth (Figure 2), probably because grass 1306 cover can reduce light, water and nutrient resources availability (Scholes & Archer 1997). The 1307 reduction in biomass allocation pattern can result in a lower resources exploration by both growth 1308 forms (Wardle & Peltzer 2003), and consequently reduce root reserves content, that is necessary 1309 to survive after perturbation, and root depth, mainly in trees, that is a requirement to extract water in depth soil during the dry season. Although grass competition can decrease the chance of 1310 1311 establishment and growth of both growth forms, this effect is probably not strong enough to 1312 generate total competitive exclusion (Scholes & Archer 1997). We believe that the coexistence of 1313 multiple growth forms in savannas could be ensured by environmental heterogeneity and 1314 ecophysiological differences that exist between growth forms.

1315 As tree survival is negatively affected by a synergic effect of congeneric pairs and grass 1316 competition, and growth better in the presence of both together, but not in the presence of one or 1317 another, the tree life-history is complex and the tree establishment is dependent on root gaps at 1318 least in the beginning of development. The root gap hypothesis postulates that the absence of 1319 grass roots in patches within the landscape is ensured by environmental heterogeneity. In these 1320 patches trees could be able to establishment and grow normally (Cramer et al. 2012; Wakeling 1321 et al. 2015). The formation of root gaps is related with a reduction in fire frequency and intensity, 1322 that is related with rainfall, grazing and animal trampling (Van Langevelde et al. 2003; Bond & 1323 Keeley 2005; Accatino et al. 2010; Koerner & Collins 2014). Once the tree is established and can 1324 escape from the fire-trap (see Wakeling et al. 2011; Dantas & Pausas 2013), it can alter the 1325 conditions under canopy, allowing the establishment of more trees and the savanna 1326 encroachment (Scholes & Archer 1997; Accatino et al. 2016; Rossatto & Rigobelo 2016).

1327 Subshrub survival and growth are mitigated when both grass and tree competition are together 1328 (Figure 2), however when alone with the tree congeneric pair the subshrubs lose the competition 1329 and grow less. The negatively competitive effect of trees against subshrubs could explain why the subshrubs are less abundant in forest than in savanna ecosystems (BFG 2015), since in 1330 1331 forests the grasses are not present, and against trees they are inferior competitors. Yet, the root 1332 gap hypotheses could explain the establishment of subshrubs in savannas, with the advantage 1333 that this growth form has high fertility (Westoby et al. 2002), since their seeds are smaller (Díaz 1334 et al. 2016), that allow them to reach more patches than trees. Subshrubs are also able to

- reproduce early (Zizka et al. 2014), and can colonize patches were trees and grasses werepresent together, enhancing their fitness in neotropical savanna.
- 1337 The Neotropical savanna burn, on average, once every five years (Gottsberger & Silberbauer-1338 Gottsberger 2006), and the main effect of this fire frequency is the absence of savanna 1339 encroachment, with an abundant grass layer, and scattered trees in the landscape (Bond & 1340 Keeley 2005; Bond 2008). This type of landscape is able to keep biodiversity, indicating how fire 1341 regime is important to maintain the biodiversity, mainly subshrubs, in savannas. If fire frequency 1342 is reduced, probably the trees abundance will increase, and consequently, as trees are able to
- 1343 suppress the grass development, the subshrubs will be reduced, as they are inferior competitors
- 1344 in a pairwise relation with trees. In conclusion, the mitigated effect of multiple competitive forces,
- 1345 together with fire regime are able to keep biodiversity in Neotropical savanna, and if natural areas
- 1346 are not correctly fire managed, the biodiversity could be reduced.
- 1347

1348 References:

- 1349 Accatino F., De Michele C., Vezzoli R., Donzelli D., Scholes R.J. (2010). Tree-grass co-
- existence in savanna: interactions of rain and fire. *Journal of Theoretical Biology*, 267, 235-242.
- Accatino F., Wiegand K., Ward D., De Michele C. (2016). Trees, grass, and fire in humid
 savannas—The importance of life history traits and spatial processes. *Ecological Modelling*,
 320, 135-144.
- Aschehoug E.T., Callaway R.M. (2015). Diversity increases indirect interactions, attenuates the intensity of competition, and promotes coexistence. *The American Naturalist*, 186, 452-459.
- Barnes P.W., Archer S. (1999). Tree-Shrub Interactions in a Subtropical Savanna Parkland:
 Competition or Facilitation? *Journal of Vegetation Science*, 10, 525-536.
- Bates D., Maechler M., Bolker B., Walker S. (2015). Fitting linear mixed-effects models using
 Ime4. *Journal of Statistical Software*, 1-51.
- BFG (2015). Growing knowledge: an overview of seed plant diversity in Brazil. *Rodriguésia*, 66, 2-29.
- Blomberg S.P., Garland T., Ives A.R. (2003). Testing for phylogenetic signal in comparative data: behavioral traits are more labile. *Evolution*, 57, 717-745.
- Bond W.J. (2008). What Limits Trees in C4 Grasslands and Savannas? Annual Review of
 Ecology, Evolution, and Systematics, 39, 641-659.
- Bond W.J., Keeley J.E. (2005). Fire as a global 'herbivore': the ecology and evolution of flammable ecosystems. *Trends in Ecology & Evolution*, 20, 387-394.
- 1369 Cramer M.D., Wakeling J.L., Bond W.J. (2012). Belowground competitive suppression of 1370 seedling growth by grass in an African savanna. *Plant Ecology*, 213, 1655-1666.
- Dantas V.L., Batalha M.A., Pausas J.G. (2013). Fire drives functional thresholds on the
 savanna–forest transition. *Ecology*, 94, 2454-2463.
- 1373 Dantas V.L., Pausas J.G. (2013). The lanky and the corky: fire-escape strategies in savanna
 1374 woody species. *Journal of Ecology*, 101, 1265-1272.
- Díaz S., Kattge J., Cornelissen J.H.C., Wright I.J., Lavorel S., Dray S., Reu B., Kleyer M., Wirth
 C., Colin Prentice I., Garnier E., Bönisch G., Westoby M., Poorter H., Reich P.B., Moles A.T.,
 Dickie J., Gillison A.N., Zanne A.E., Chave J., Joseph Wright S., Sheremet'ev S.N., Jactel
 H., Baraloto C., Cerabolini B., Pierce S., Shipley B., Kirkup D., Casanoves F., Joswig J.S.,
 Günther A., Falczuk V., Rüger N., Mahecha M.D., Gorné L.D. (2016). The global spectrum of
 plant form and function. *Nature*, 529, 167-171.
- Filgueiras T.S. (2002). Herbaceous plant communities. In: *The Cerrados of Brazil: ecology and natural history of a neotropical savanna* (eds. Oliveira PS, Marquis RJ). Columbia University Press New York, pp. 121-139.
- Fox J., Weisberg S. (2011). An {R} Companion to Applied Regression. Second Edition edn.
 Sage, Thousand Oaks, CA.
- 1386 Gauze G.F. (1934). *The Struggle for Existence*. The Williams & Wilkins company, Baltimore.

- Gottsberger G., Silberbauer-Gottsberger I. (2006). Life in the Cerrado, a South American
 Tropical Seasonal Ecosystem: origin, structure, dynamics and plant use. Reta Verlag,
 England.
- Hardin G. (1960). The competitive exclusion principle. Science, 131, 1292-1297.
- Higgins S.I., Bond W.J., Winston S.W.T. (2000). Fire, resprouting and variability: a recipe for grass-tree coexistence in Savanna. *Journal of Ecology*, 88, 213-229.
- Hoffmann W.A., Jaconis S.Y., McKinley K.L., Geiger E.L., Gotsch S.G., Franco A.C. (2012).
 Fuels or microclimate? Understanding the drivers of fire feedbacks at savanna–forest
 boundaries. *Austral Ecology*, 37, 634-643.
- Jurena P.N., Archer S. (2003). Woody plant establishment and spatial heterogeneity in
 grasslands. *Ecology*, 84, 907-919.
- Kambatuku J.R., Cramer M.D., Ward D. (2013). Overlap in soil water sources of savanna woody
 seedlings and grasses. *Ecohydrology*, 6, 464-473.
- Koerner S.E., Collins S.L. (2014). Interactive effects of grazing, drought, and fire on grassland
 plant communities in North America and South Africa. *Ecology*, 95, 98-109.
- Maciel J.R., Oliveira R.C.d., Alves M. (2009). Padrões de distribuição das espécies de *Paspalum* L. (Poaceae: Panicoideae: Paniceae) ocorrentes em Pernambuco, Brasil. *Brazilian Journal of Botany*, 32, 597-605.
- Maurin O., Davies T.J., Burrows J.E., Daru B.H., Yessoufou K., Muasya A.M., van der Bank M.,
 Bond W.J. (2014). Savanna fire and the origins of the 'underground forests' of Africa. *New Phytologist*, 204, 201-214.
- Miranda H.S., Bustamante M.M.C., Miranda A.C. (2002). The fire factor. In: *The Cerrados of Brazil: ecology and natural history of a neotropical savanna* (eds. Oliveira PS, Marquis RJ).
 Columbia University Press New York, pp. 51-68.
- 1411 Nippert J.B., Knapp A.K. (2007). Linking water uptake with rooting patterns in grassland 1412 species. *Oecologia*, 153, 261-272.
- Pérez-Harguindeguy N., Díaz S., Garnier E., Lavorel S., Poorter H., Jaureguiberry P., Bret-Harte M.S., Cornwell W.K., Craine J.M., Gurvich D.E., Urcelay C., Veneklaas E.J., Reich P.B., Poorter L., Wright I.J., Ray P., Enrico L., Pausas J.G., de Vos A.C., Buchmann N., Funes G., Quétier F., Hodgson J.G., Thompson K., Morgan H.D., ter Steege H., van der Heijden M.G.A., Sack L., Blonder B., Poschlod P., Vaieretti M.V., Conti G., Staver A.C., Aquino S., Cornelissen J.H.C. (2013). New handbook for standardised measurement of plant
- functional traits worldwide. *Australian Journal of Botany*, 61, 167-234.
 R Development Core Team (2015). R: a language and environment for statistical computing. In.
 R Foundation for Statistical Computing Vienna.
- Riginos C. (2009). Grass competition suppresses savanna tree growth across multiple
 demographic stages. *Ecology*, 90, 335-340.
- Rodríguez-Iturbe I., D'Odorico P., Porporato A., Ridolfi L. (1999). Tree-grass coexistence in
 Savannas: The role of spatial dynamics and climate fluctuations. *Geophysical Research Letters*, 26, 247-250.
- Rossatto D.R., Kolb R.M., Franco A.C. (2015). Leaf anatomy is associated with the type of growth form in Neotropical savanna plants. *Botany*, 93, 507-518.
- Rossatto D.R., Rigobelo E.C. (2016). Tree encroachment into savannas alters soil
 microbiological and chemical properties facilitating forest expansion. *Journal of Forestry Research*, 1-8.
- Rossatto D.R., Sternberg L.S.L., Franco A.C. (2013). The partitioning of water uptake between
 growth forms in a Neotropical savanna: do herbs exploit a third water source niche? *Plant Biology*, 15, 84-92.
- Sankaran M., Ratnam J., Hanan N.P. (2004). Tree–grass coexistence in savannas revisited –
 insights from an examination of assumptions and mechanisms invoked in existing models.
 Ecology Letters, 7, 480-490.
- Scholes R.J., Archer S.R. (1997). Tree-Grass Interactions in Savannas. Annual Review of
 Ecology and Systematics, 28, 517-544.
- Silveira C.E.S., Palhares D., Pereira L.A.R., Pereira K.B.D., Silva F.A.B. (2013). Strategies of
 plant establishment of two Cerrado species: *Byrsonima basiloba* Juss. (Malpighiaceae) and *Eugenia dysenterica* Mart. ex DC (Myrtaceae). *Plant Species Biology*, 28, 130-137.
- 1443 Tilman, D. 2009. Mechanisms of Plant Competition. Pages 239-261 in M. Crawley, editor. Plant 1444 Ecology. Blackwell Publishing Ltd., New York.
- Van Langevelde F., Van De Vijver C.A.D.M., Kumar L., Van De Koppel J., De Ridder N., Van
 Andel J., Skidmore A.K., Hearne J.W., Stroosnijder L., Bond W.J., Prins H.H.T., Rietkerk M.

- 1447 (2003). Effects of fire and herbivory on the stability of savanna ecosystems. *Ecology*, 84, 337-350.
- Wakeling J.L., Bond W.J., Ghaui M., February E.C. (2015). Grass competition and the savanna grassland 'treeline': A question of root gaps? *South African Journal of Botany*, 101, 91-97.
- Wakeling J.L., Staver A.C., Bond W.J. (2011). Simply the best: the transition of savanna saplings to trees. *Oikos*, 120, 1448-1451.
- Wardle D.A., Peltzer D.A. (2003). Interspecific interactions and biomass allocation among
 grassland plant species. *Oikos*, 100, 497-506.
- Westoby M., Falster D.S., Moles A.T., Vesk P.A., Wright I.J. (2002). Plant ecological strategies:
 some leading dimensions of variation between species. *Annual Review of Ecology and Systematics*, 33, 125-159.
- 1458 Zizka A., Govender N., Higgins S.I. (2014). How to tell a shrub from a tree: a life-history
- 1459 perspective from a South African savanna. *Austral Ecology*, 39, 1-12.

1460 Conclusão Geral

1461 O principal motivo da realização deste estudo foi verificar os motivos das pequenas plantas, ervas 1462 e subarbustos serem tão abundantes no ambiente savânico. No primeiro capítulo foram 1463 investigadas as diferenças nas características de peso de semente, taxa de germinação, taxa de 1464 sobrevivência, taxa de fotossíntese e respiração, área foliar especifica, capacidade de rebrota e 1465 alocação de biomassa. Essas características foram investigadas com o intuído de se testar a 1466 hipótese de que as espécies de subarbusto representariam o ponto final da história evolutiva no 1467 bioma Cerrado, possuindo menor área foliar específica, maior investimento em raízes e reservas, 1468 e maior capacidade de rebrota. Embora árvores e subarbustos sejam muito diferentes quando 1469 adultos, surpreendentemente a maioria destas características são semelhantes entre plântulas 1470 de subarbustos e árvores. Entretanto acredita-se que as pequenas diferenças encontradas na 1471 alocação de biomassa e peso de sementes possam resultar, com o tempo, em grandes 1472 diferenças nas histórias de vida de subarbustos e árvores.

1473 No segundo capítulo, foram investigadas as plantas capazes de se reproduzir após o fogo, 1474 incluindo as diferenças entre as formas de vida e as síndromes de polinização ou dispersão. Os 1475 resultados não corroboraram as hipóteses levantadas de que subarbustos seriam as espécies 1476 mais favorecidas em reprodução após o fogo, ou mesmo que as síndromes de polinização e 1477 dispersão por vento ocorreriam mais freguentemente após o fogo. Foram encontradas 2.058 1478 espécies, distribuídas em mais de 111 famílias, capazes de se reproduzir após o fogo, sendo 1479 60% delas subarbustos. As árvores tiveram uma razão de chance de se reproduzir maior do que 1480 o esperado ao acaso, razão essa superior à dos subarbustos, embora não significativamente 1481 diferente. No que se refere à polinização, novamente os resultados não corroboraram as 1482 hipóteses estabelecidas, e nenhuma síndrome foi favorecida em plantas que se reproduzem 1483 após o fogo. Provavelmente, o não favorecimento de nenhuma síndrome de polinização ocorre 1484 devido a um aumento dos dispersores, o que não gera pressão de seleção a favor de uma ou 1485 outra síndrome. A rápida recuperação da estrutura das formações savânicas após a passagem 1486 de fogo indica que há baixa pressão de seleção em favor da dispersão anemocórica.

1487 No último capítulo foram testadas hipóteses nas quais subarbustos e árvores diferiam quanto a 1488 capacidade competitiva contra o estrato graminoso. Além disso, uma hipótese alternativa era de 1489 que as duas formas de vida eram igualmente afetadas pela grama. Também se testou o efeito 1490 da competição de subarbustos contra gramas, e a interação gramas e presença de outra forma 1491 de vida. Os resultados indicam que não há simetria entre a competição exercida entre 1492 subarbustos e árvores. Árvores exercem efeito negativo em subarbustos, mas o inverso não 1493 ocorre. Gramíneas influenciam negativamente as duas formas de vida, mas a competição 1494 exercida sobre os subarbustos é atenuada pela presença concomitante de gramíneas e árvores. Em árvores, o efeito competitivo não é atenuado, ao contrário, subarbustos e gramíneas atuam 1495 1496 de forma sinérgica e reduzem o estabelecimento das árvores. Desta forma, o estabelecimento 1497 de árvores é dependente de "root gaps" e o de subarbustos poderia ocorrer tanto nos "root gaps" 1498 quanto na presenca de árvores com gramíneas.

1499 A síntese destes três capítulos fomenta a hipótese de que a diferença encontrada na abundância 1500 de subarbustos em relação às árvores poderia se dar pelas diferenças nas características de alocação de reservas, o que poderia conferir uma maior chance de sobrevivência em eventos 1501 sucessivos de fogo, ou na escassez de nutrientes. Além disso, o próprio peso das sementes 1502 1503 poderia resultar em aumento de "fitness" por parte das plantas menores, uma vez que uma 1504 semente menor seria facilmente enterrada, e, portanto, menos predada e susceptível ao fogo. 1505 Embora possa parecer que existem diferenças nas chances reprodutivas de subarbustos e 1506 árvores, ambas as formas de vida são igualmente capazes de se reproduzir após o fogo. 1507 Acredita-se que a aquisição precoce da capacidade reprodutiva de espécies subarbustivas possa 1508 garantir um maior "fitness" em ambientes pirofíticos, e a demora em atingir o tamanho reprodutivo 1509 por parte das árvores acaba por ser um limitante à proliferação sexuada dessa forma de vida. 1510 Além disso, as formas arbóreas teriam maior chance de se estabelecer em locais onde há a 1511 presenca de "root gaps", reduzindo assim as oportunidade de estabelecimento das mesmas, 1512 enquanto as formas subarbustivas se estabeleceriam na presença de gramíneas e árvores.

As adaptações apresentadas pelas diferentes formas de vida ao ambiente pirofítico demonstram a importância do fogo como modelador das comunidades. A grande quantidade de espécies capazes de se reproduzir, distribuídas em diferentes famílias e formas de vida, mostra que além das características que favorecem a sobrevivência, as características reprodutivas poderiam ser vistas como uma características que favorece a persistência em ambientes pirofíticos.